UNITED STATES SECURITIES AND EXCHANGE COMMISSION

Washington, D.C. 20549

FORM 8-K

CURRENT REPORT

Pursuant to Section 13 or 15(d) of the Securities Exchange Act of 1934

Date of Report (Date of earliest event Reported): January 10, 2022

Scholar Rock Holding Corporation

(Exact Name of Registrant as Specified in Charter)

Delaware (State or Other Jurisdiction of Incorporation) **001-38501** (Commission File Number) 82-3750435 (I.R.S. Employer Identification Number)

301 Binney Street, 3rd Floor, Cambridge, MA 02142 (Address of Principal Executive Offices) (Zip Code)

(857) 259-3860

(Registrant's telephone number, including area code)

(Former name or former address, if changed since last report)

Check the appropriate box below if the Form 8-K filing is intended to simultaneously satisfy the filing obligation of the registrant under any of the following provisions:

□ Written communications pursuant to Rule 425 under the Securities Act (17 CFR 230.425)

□ Soliciting material pursuant to Rule 14a-12 under the Exchange Act (17 CFR 240.14a-12)

Pre-commencement communications pursuant to Rule 14d-2(b) under the Exchange Act (17 CFR 240.14d-2(b))

□ Pre-commencement communications pursuant to Rule 13e-4(c) under the Exchange Act (17 CFR 240.13e-4(c))

Securities registered pursuant to Section 12(b) of the Act:

Title of each class	Trading Symbol(s)	Name of each exchange on which registered
Common Stock, par value \$0.001 per share	SRRK	The Nasdaq Global Select Market

Indicate by check mark whether the registrant is an emerging growth company as defined in Rule 405 of the Securities Act of 1933 (17 CFR §230.405) or Rule 12b-2 of the Securities Exchange Act of 1934 (17 CFR §240.12b-2). Emerging growth company 🗵

If an emerging growth company, indicate by check mark if the registrant has elected not to use the extended transition period for complying with any new or revised financial accounting standards provided pursuant to Section 13(a) of the Exchange Act.

Item 7.01. Regulation FD Disclosure.

On January 10, 2022, Scholar Rock Holding Corporation (the "Company") issued a press release announcing a corporate update and highlighting priorities for 2022. A copy of the press release is being furnished as Exhibit 99.1 to this report on Form 8-K.

On January 4, 2022, the Company announced that management will present at the 40th Annual J.P. Morgan Healthcare Conference on Tuesday, January 11, 2022 at 7:30 a.m. EST. A copy of the presentation slide deck that will be presented is being furnished as Exhibit 99.2 to this report on Form 8-K. A live webcast of the presentation may be accessed by visiting the Investors & Media section of the Scholar Rock website at http://investors.scholarrock.com.

The information in this report furnished pursuant to Item 7.01 and Exhibits 99.1 and 99.2 shall not be deemed "filed" for the purposes of Section 18 of the Securities Exchange Act of 1934, as amended (the "Exchange Act"), or otherwise subject to the liabilities of that section. It may only be incorporated by reference in another filing under the Exchange Act or the Securities Act of 1933, as amended, if such subsequent filing specifically references the information furnished pursuant to Item 7.01 and Exhibits 99.1 and 99.2 of this report.

Item 8.01. Other Events.

On December 19, 2018, Gilead Sciences, Inc. ("Gilead") and Scholar Rock, Inc. ("Scholar Rock") entered into a three-year collaboration to discover and develop therapeutics that target TGFβ-driven signaling, a central regulator of fibrosis (the "Collaboration Agreement"). On January 6, 2022, Scholar Rock entered into a letter agreement with Gilead which (i) confirmed that the collaboration period under the Collaboration Agreement had expired as of December 19, 2021, and (ii) the parties agreed the option exercise period for all programs under the Collaboration Agreement had been terminated as of date of the letter agreement.

The foregoing description of the letter agreement does not purport to be complete and is qualified in its entirety by reference to the letter agreement, which we intend to file as an exhibit to our Form 10-Q for the quarter ending March 31, 2022.

Item 9.01. Financial Statements and Exhibits.

(d) Exhibits

```
Exhibit
```

No. Description

 99.1
 Press Release issued by the Company on January 10, 2022, furnished hereto.

 99.2
 Presentation slide deck, furnished hereto.

SIGNATURE

Pursuant to the requirements of the Securities Exchange Act of 1934, the registrant has duly caused this report to be signed on its behalf by the undersigned hereunto duly authorized.

Scholar Rock Holding Corporation

Date: January 10, 2022

By: <u>/s/ Junlin Ho</u> Junlin Ho General Counsel and Corporate Secretary

Scholar Rock Provides Corporate Update and Highlights Priorities for 2022

- Initiated Phase 3 SAPPHIRE Clinical Trial Evaluating Apitegromab in Non-Ambulatory Patients with Type 2 and Type 3 Spinal Muscular Atrophy (SMA)
- Advanced DRAGON Phase 1 Study into Part B to Evaluate Potential for SRK-181 to Overcome Checkpoint Inhibitor Resistance in Cancer Patients

- Concluded Partnership with Gilead and Regained Rights to Advanced Preclinical Assets with Multiple Distinct Pharmacological Profiles

- Ended 2021 with Approximately \$253 Million in Cash, Cash Equivalents, and Marketable Securities

CAMBRIDGE, Mass.--(BUSINESS WIRE)--January 10, 2022--Scholar Rock (NASDAQ: SRRK), a clinical-stage biopharmaceutical company focused on the treatment of serious diseases in which protein growth factors play a fundamental role, today provided recent corporate updates and highlighted upcoming priorities for its pipeline programs in 2022.

"2021 was another transformative year for Scholar Rock, with positive data from both of our clinical programs, including from the TOPAZ Phase 2 trial for apitegromab, which is being developed for the improvement of motor function in patients with SMA; and Part A of the DRAGON Phase 1 proof-of-concept trial for SRK-181, being developed to overcome resistance to check point inhibitor therapy in cancer patients," said Nagesh Mahanthappa, Ph.D., Interim CEO of Scholar Rock. "In 2022, we are thrilled to be advancing a pivotal Phase 3 trial of apitegromab and advancing our SRK-181 program to test our hypothesis that this highly selective and potent molecule can overcome resistance to checkpoint inhibitors thereby increasing the number of patients who may benefit from cancer immunotherapy. In addition, the preclinical pipeline has received a major boost as we have regained rights to assets discovered and developed during our research partnership with Gilead that have novel pharmacological profiles relevant to TGFβ-mediated diseases."

2022 Priorities:

<u>Apitegromab</u> is a selective inhibitor of myostatin activation being developed as the potential first muscle-directed therapy for the treatment of spinal muscular atrophy (SMA).

• Robust Enrollment of the Phase 3 SAPPHIRE Trial Evaluating Apitegromab in Patients with Non-Ambulatory Type 2 and 3 Patients. Scholar Rock has initiated the SAPPHIRE study. The study design plans for approximately 156 patients aged 2-12 years old with non-ambulatory Type 2/3 SMA to be enrolled in the main efficacy population. Patients will be randomized 1:1:1 to receive for 12 months either apitegromab 10 mg/kg, apitegromab 20 mg/kg, or placebo by intravenous (IV) infusion every 4 weeks added on top of background SMN treatment.

- **Progress TOPAZ Long-Term Extension to Two Year Readout.** As of January 6, 55 of 57 patients remain in the long-term extension trial of apitegromab in Type 2 and 3 SMA.
- Advance Development Activities to Include Patients with Type 1 and Ambulatory SMA.

SRK-181 is a potent and highly selective inhibitor of latent TGFβ1 activation being developed with the aim of overcoming primary resistance to and increasing the number of patients who may benefit from checkpoint inhibitor therapy.

- Advance Progress in Part B of DRAGON Phase 1 Proof-of-Concept Trial. Based on the safety and pharmacokinetic data from Part A of the DRAGON Phase 1 trial, Scholar Rock has initiated the Part B dose expansion portion of the trial, which is evaluating SRK-181 dosed 1500 mg every three weeks (Q3W) in patients receiving an approved anti-PD-(L)1 therapy dosed Q3W and 1000 mg every two weeks (Q2W) in patients receiving an approved anti-PD-(L)1 therapy dosed Q2W. Part B will enroll and dose patients in multiple proof of concept cohorts conducted in parallel, including;
 - Urothelial carcinoma (UC),
 - Cutaneous melanoma (MEL),
 - Non-small cell lung cancer (NSCLC),
 - Clear cell renal cell carcinoma (ccRCC),
 - Other solid tumors.

Each cohort is expected to enroll up to 40 patients with various locally advanced or metastatic solid tumors who have demonstrated primary resistance to anti-PD-(L)1 therapy. Early efficacy and safety data are anticipated in 2022.

Advancing assets gained from the Gilead collaboration. In December 2018, Gilead Sciences and Scholar Rock entered into a three-year collaboration to discover and develop therapeutics that target TGFβ-driven signaling, a central regulator of fibrosis. Under the collaboration, Gilead had exclusive options to license worldwide rights to antibodies from certain TGFβ programs being developed by Scholar Rock. Scholar Rock received \$80.0 million in proceeds upon signing the agreement and an additional \$25.0 million preclinical milestone was achieved in December 2019 for the successful demonstration of efficacy in preclinical in vivo proof-of-concept studies. As of December 19, 2021 the collaboration period has concluded and on January 6, 2022, Gilead agreed that its option exercise period for all programs has been terminated.

• Scholar Rock regains rights to a suite of antibodies with novel pharmacological profiles that were discovered over the course of the collaboration.

Of particular note, Scholar Rock has discovered antibodies that selectively inhibit the activation of latent TGFβ1 in the context of fibrotic extracellular matrix and that avoid perturbing TGFβ1 presented by cells of immune system. Such antibodies demonstrated significant antifibrotic activity in a variety of preclinical rodent models and safety at all doses tested in a non-GLP mouse safety study that we intend to publish in 2022.

"The novel anti-fibrotic antibodies discovered during this collaboration demonstrate the unique capabilities of the discovery platform we have built at Scholar Rock," said Gregory Carven, CSO of Scholar Rock. "We are excited to continue the advancement of these assets as a part of the company's growing preclinical pipeline."

"We made great progress across our portfolio in 2021 and we're carrying that momentum into 2022," said Ted Myles, CFO and Head of Business Operations of Scholar Rock. "We recently strengthened our balance sheet through the use of our ATM and taking the \$25 million second tranche of our debt facility with Silicon Valley Bank and Oxford Finance so that we have greater flexibility to continue to advance our clinical and pre-clinical programs. We have high conviction in our platform based on the exciting clinical data to date and we believe this puts us in a unique position as we advance our programs to serve patients' needs."

About Scholar Rock

Scholar Rock is a clinical-stage biopharmaceutical company focused on the discovery and development of innovative medicines for the treatment of serious diseases in which signaling by protein growth factors plays a fundamental role. Scholar Rock is creating a pipeline of novel product candidates with the potential to transform the lives of patients suffering from a wide range of serious diseases, including neuromuscular disorders, cancer, and fibrosis. Scholar Rock's approach to targeting the molecular mechanisms of growth factor activation enabled it to develop a proprietary platform for the discovery and development of monoclonal antibodies that locally and selectively target these signaling proteins at the cellular level. By developing product candidates that act in the disease microenvironment, the Company intends to avoid the historical challenges associated with inhibiting growth factors for therapeutic effect. Scholar Rock believes its focus on biologically validated growth factors may facilitate a more efficient development path. For more information, please visit www.ScholarRock.com or follow Scholar Rock on Twitter (@ScholarRock) and LinkedIn (https://www.linkedin.com/company/scholar-rock/).

Scholar Rock® is a registered trademark of Scholar Rock, Inc.

Forward-Looking Statements

This press release contains "forward-looking statements" within the meaning of the Private Securities Litigation Reform Act of 1995, including, but not limited to, statements regarding Scholar Rock's future expectations, plans and prospects, including without limitation, Scholar Rock's expectations regarding its growth, strategy, progress and timing of its clinical trials for apitegromab, SRK-181, and other product candidates and indication selection and development timing, the ability of any product candidate to perform in humans in a manner consistent with earlier nonclinical, preclinical or clinical trial data, and the potential of its product candidates and proprietary platform. The use of words such as "may," "might," "will," "should," "expect," "plan," "anticipate," "believe," "estimate," "project," "intend," "future," "potential," or "continue," and other similar expressions are intended to identify such forward-looking statements. All such forward-looking statements are based on management's current expectations of future events and are subject to a number of risks and uncertainties that could cause actual results to differ materially and adversely from those set forth in or implied by such forward-looking statements. These risks and uncertainties include, without limitation, that preclinical and clinical data, including the results from the Phase 2 trial of apitegromab, or Part A of the DRAGON clinical trial for SRK-181, are not predictive of, may be, inconsistent with, or more favorable than, data generated from future clinical trials of the same product candidate, including, without limitation, the Phase 3 trial of apitegromab in SMA or the Phase 1 trial of SRK-181, Scholar Rock's ability to provide the financial support, resources and expertise necessary to identify and develop product candidates on the expected timeline, the data generated from Scholar Rock's nonclinical and preclinical studies and clinical trials, information provided or decisions made by regulatory authorities, competition from third parties that are developing products for similar uses, Scholar Rock's ability to obtain, maintain and protect its intellectual property, Scholar Rock's dependence on third parties for development and manufacture of product candidates including, without limitation, to supply any clinical trials, Scholar Rock's ability to manage expenses and to obtain additional funding when needed to support its business activities and establish and maintain strategic business alliances and new business initiatives, and the impacts of public health pandemics such as COVID-19 on business operations and expectations, as well as those risks more fully discussed in the section entitled "Risk Factors" in Scholar Rock's Quarterly Report on Form 10-Q for the quarter ended September 30, 2021, as well as discussions of potential risks, uncertainties, and other important factors in Scholar Rock's subsequent filings with the Securities and Exchange Commission. Any forward-looking statements represent Scholar Rock's views only as of today and should not be relied upon as representing its views as of any subsequent date. All information in this press release is as of the date of the release, and Scholar Rock undertakes no duty to update this information unless required by law.

Contacts

Scholar Rock Contacts:

Investors Stephanie Ascher Stern Investor Relations, Inc. Stephanie.Ascher@sternir.com 212-362-1200

Media

Ariane Lovell Finn Partners ariane.lovell@finnpartners.com 917-565-2204





Deep Insights Advancing Impactful Medicines

40th Annual J.P. Morgan Healthcare Conference January 10-13, 2022



Disclaimers

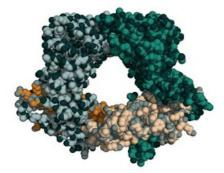
Various statements in this presentation concerning the future expectations, plans and prospects of Scholar Rock, Inc. ("Scholar Rock"), including without limitation, Scholar Rock's expectations regarding its strategy, its product candidate selection and development timing, including timing for the initiation of and reporting results from its clinical trials for apitegromab, SRK-181, and other product candidates and indication selection and development timing, its cash runway, the ability of any product candidate to perform in humans in a manner consistent with earlier nonclinical, preclinical or clinical trial data, and the potential of its product candidates and proprietary platform. The use of words such as "may," "might, " "will," "should," "expect," "plan," "anticipate," "believe," "estimate," "project," "intend," "future," "potential," or "continue," and other similar expressions are intended to identify such forward-looking statements for the purposes of the safe harbor provisions under The Private Securities Litigation Reform Act of 1995. All such forward-looking statements are based on management's current expectations of future events and are subject to a number of risks and uncertainties that could cause actual results to differ materially and adversely from those set forth in or implied by such forward-looking statements. These risks and uncertainties include, without limitation, that preclinical and clinical data, including the results from the Phase 2 trial of apitegromab or Part A of the Phase 1 trial of SRK-181, are not predictive of, may be inconsistent with, or more favorable than, data generated from future clinical trials of the same product candidate, including the Phase 3 trial of apitegromab in SMA and Part B of the Phase 1 trial of SRK-181, respectively, Scholar Rock's ability to provide the financial support, resources and expertise necessary to identify and develop product candidates on the expected timeline, the data generated from Scholar Rock's nonclinical and preclinical studies and clinical trials, information provided or decisions made by regulatory authorities, competition from third parties that are developing products for similar uses, Scholar Rock's ability to obtain, maintain and protect its intellectual property, the success of Scholar Rock's current and potential future collaborations, Scholar Rock's dependence on third parties for development and manufacture of product candidates including, without limitation, to supply any clinical trials, Scholar Rock's ability to manage expenses and to obtain additional funding when needed to support its business activities and establish and maintain strategic business alliances and new business initiatives, and the impacts of public health pandemics such as COVID-19 on business operations and expectations, as well as those risks more fully discussed in the section entitled "Risk Factors" in Scholar Rock's Quarterly Report on Form 10-Q for the quarter ended September 30, 2021, as well as discussions of potential risks, uncertainties, and other important factors in Scholar Rock's subsequent filings with the Securities and Exchange Commission. Any forward-looking statements represent Scholar Rock's views only as of today and should not be relied upon as representing its views as of any subsequent date. All information in this press release is as of the date of the release, and Scholar Rock undertakes no duty to update this information unless required by law.

© Scholar Rock, Inc. All rights reserved. January 2022.



Bringing a Revolutionary Approach to Highly Sought-After Growth Factors Implicated in Devastating Diseases

Scholar Rock's Target Growth Factor Precursor (Latent Form)



Scholar Rock's R&D Platform Transform Medical Practice

- Pursue important targets with well-validated biology but are difficult to drug
- Apply revolutionary approach to tough targets
 - Leverage deep insights into structure and function
 - Engineer antibodies to deliver differentiated therapeutic profiles (i.e. exquisite selectivity)

TOPAZ demonstrated the therapeutic potential of inhibiting the latent forms of growth factors

Portfolio Spanning All Stages of Discovery and Development

	2021	Q4	2022	Q1		Q2		Q3		Q4
<u>Apitegromab</u> Spinal Muscular			SAPF	PHIRE Phase	e 3 Trial					
Atrophy (SMA)	TOPAZ	extension (55 of the 57 p	atients wh	o completed	TOPAZ 12-mon	th period co	ontinue to part	icipate in ti	he extension)
Apitegromab		Continue	ed Studies to Ex	plore Oppor	tunities to Se	rve Broader SMA I	Population (e.	g., Type 1 and a	mbulatory Si	NA)
Other Indications		Multi	ple opportunitie	es for additio	onal myostatir	-related indicatio	ons beyond SI	A and muscular	r dystrophies	r
SRK-181 Immuno-Oncology and Oncology	DRAGON Part A: dose escalation and continued follow-up	Ur Me No Cle	N Part B: paral othelial Carcin elanoma In-small Cell Lu ear Cell Renal (her Solid Tumi	ioma ung Cancer Cell Carcino	(NSCLC)	nultiple tumor t	ypes			
Preclinical/ Platform		• TC	nue to discove GFβ1 in Fibrosi	s (LTBP)		cal programs				
			GMc (BMP6 Co ditional Early							
			and offer early	Brains					Sc Sc	:holar Rock





Apitegromab Positioned to be Next Potential Transformative Therapy for Patients with SMA



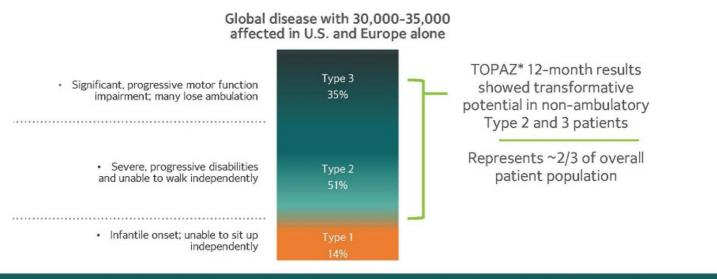
Potential to Pioneer a New Treatment Era: Opportunity for Muscle-Directed Therapy to Complement SMN Upregulators

	(nusinersen)	Evrysdi.	(onasemnogene abeparvovec.viol)
Phase 3 Trial Design	 Non-ambulatory Type 2/3 2-12 years of age Primary endpoint: Mean change from baseline in HFMSE at 15 months 	 Non-ambulatory Type 2/3 2-25 years of age Primary endpoint: Mean change from baseline in MFM-32 at 12 months 	 Infantile-onset Type 1 <6 months of age Primary endpoints: Ability to sit independently and event-free survival
Indication	Type 1, 2, and 3 SMA in pediatric and adult patients	Type 1, 2, 3 SMA in patients 2 months of age and older	 SMA in patients less than 2 years of age
Market Penetration	 >11,000* patients treated WW \$2+ billion in revenues (LTM) 	 ~4,000** patients treated WW ~CHF243 million in revenues (1H21) 	 ~1,200*** patients treated WW ~\$1.2 billion in revenues (LTM)

Patients continue to experience major functional impairments despite utilization of SMN upregulators

*As of Biogen 2Q21 financial update on 7/22/21; includes patients treated worldwide in post-marketing setting, expanded access program, and clinical trials. **As of Roche 1H21 financial update on 7/22/21; includes patients treated worldwide between clinical trials, commercial, and compassionate use program. ***As of Novartis 2Q21 financial update on 7/21/21; commercially, via managed access programs and in clinical trials HFMSE = Hammersmith Functional Motor Scale Expanded; MFM-32 = Motor Function Measure – 32 items

Spinal Muscular Atrophy Overview



Motor neuron impairment and loss due to SMN genetic deficiency, leading to muscle atrophy and weakness

*TOPAZ Phase 2 trial evaluated patients with Type 2 and 3 SMA (did not include Type 1) Lallyet al, OrphanetJournal of Rare Diseases, 2017

TOPAZ Top-Line Data Showed Apitegromab's Transformative Potential in Patients with Type 2/3 SMA

 Majority of non-ambulatory patients* experienced HFMSE increases from apitegromab as addon during chronic maintenance phase of SMN therapy



✓ Apitegromab led to HFMSE improvements in both non-ambulatory cohorts (including patients started on nusinersen at age ≥ 5)

At 12 months	Mean HFMSE increase	≥1-point increase	≥3-point increase
Initiated background nusinersen age <5**	+7.1 points	88% (7/8) of patients	63% (5/8) of patients
Initiated background nusinersen age ≥ 5	+0.6 points	64% (9/14) of patients	29% (4/14) of patients

* Pooled cohorts of non-ambulatory patients treated with apitegromab 20 mg/kg and 2 mg/kg **Non-ambulatory patients who initiated background nusinersen at a young age of <5 years and treated with apitegromab 20 mg/kg dose

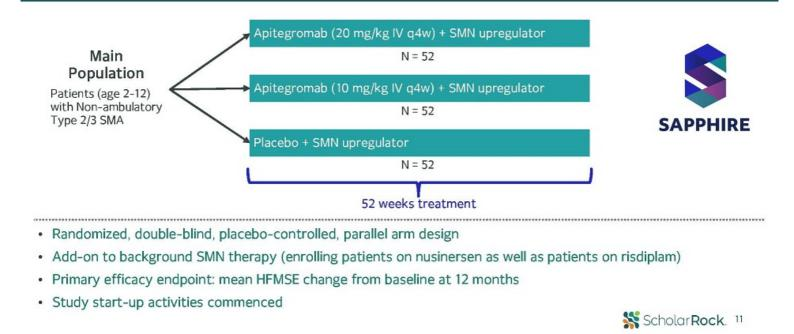
SAPPHIRE Phase 3 Design Optimized by Insights from TOPAZ

TOPAZ Learnings	SAPPHIRE Design Elements
Largest HFMSE gains observed in the non- ambulatory Type 2/3 SMA cohorts	 Study population: Non-ambulatory Type 2/3 SMA Primary efficacy endpoint: HFMSE
Exploratory age 2-12 analysis in non-ambulatory Type 2/3 showed transformative potential	Age 2-12 will be main efficacy population
HFMSE gains evident by 12 months of treatment	12 month treatment duration
Dose response seen (greater effect observed with 20 mg/kg over 2 mg/kg)	 20 mg/kg apitegromab dose To explore potential that dose between 2 and 20 mg/kg may be comparable to 20 mg/kg, will also evaluate 10 mg/kg arm
	Scholar Rock . 9

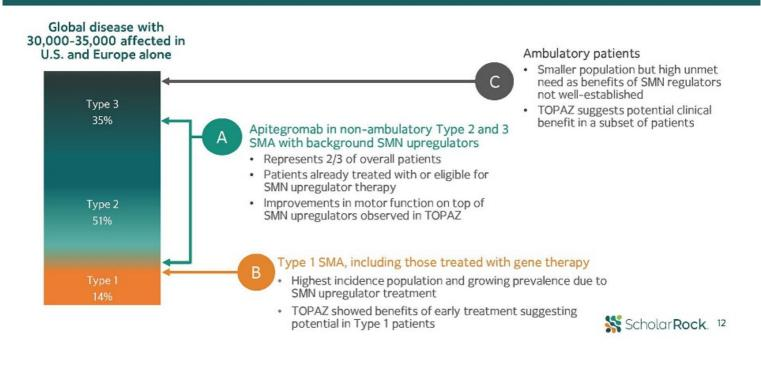
SAPPHIRE Phase 3 Design Optimized by Insights from TOPAZ

SAPPHIR
 Study population: Non-ambulatory Type 2/3 SMA Primary efficacy endpoint: HFMSE
Age 2-12 will be main efficacy population
12 month treatment duration
 20 mg/kg apitegromab dose To explore potential that dose between 2 and 20 mg/kg may be comparable to 20 mg/kg, evaluating 10 mg/kg arm

SAPPHIRE (Phase 3) Trial Overview



Additional Therapeutic Opportunities May Be Pursued With Separate Development Strategies



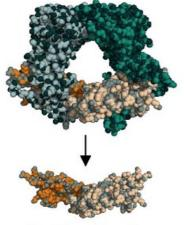


SRK-181: Potential Transformative Backbone for a New Era of Cancer Immunotherapy



SRK-181: Unique TGFβ1-Selective Approach to Overcoming Checkpoint Inhibitor Resistance

Scholar Rock's Target SRK-181: Latent TGFβ1 Inhibitor



Traditional target: "Mature" growth factor

- ✓ Inhibits TGFβ1 pathway implicated in CPI resistance
- <u>Highly selective targeting</u> avoids inhibiting latent TGFβ2 and TGFβ3 isoforms
- <u>Aimed at increasing therapeutic window</u> potentially avoids toxicities associated with non-selective TGFβ inhibition
- Therapeutic flexibility pair with any CPI and optimize dosing of each component of combination therapy

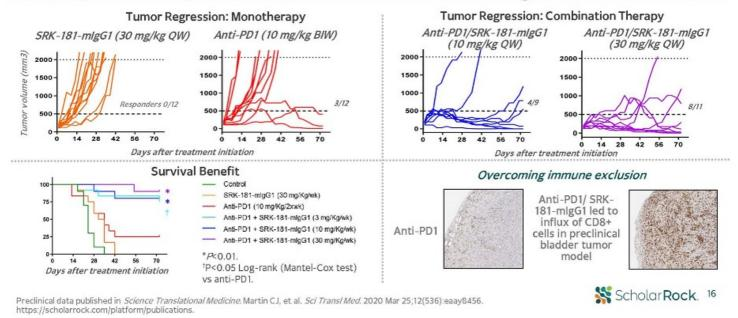
SRK-181 Therapeutic Hypothesis: Potential Advantages of Latent TGFβ1 Inhibitor

	SRK-181*	Bifunctional TGFβ/CPI	ALK5 Inhibitor	Nonselective TGFβ antibody
Selectivity for TGFβ1: potential for wider therapeutic window and improved safety	~	х	х	х
Ability to combine with any anti-PD-(L)1	\checkmark	х	√	\checkmark
Ability to optimize dosing of each component of combination therapy	~	х	\checkmark	~
Activity spatially distinct from anti-PD-(L)1 in tissue	\checkmark	х	\checkmark	~

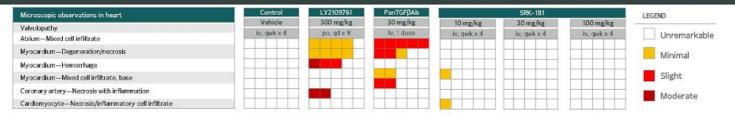
SRK-181 is an investigational product candidate currently being evaluated in DRAGON phase 1 clinical trial. The efficacy and safety of SRK-181 have not been established.

TGFβ1 Blockade with SRK-181-mlgG1 Rendered Preclinical Tumor Models Susceptible to Anti-PD1 Therapy

Melanoma (Cloudman S91) model: Combination treatment led to tumor regression and survival benefit



TGFβ1 Isoform Specificity of SRK-181 Improved Preclinical Toxicity Profile



Repeat dose pilot toxicology study in adult female Sprague Dawley rats:

- Cardiac findings were exhibited in animals dosed with a pan-TGFβ antibody or LY2109761 (inhibitor of ALK5, common TGFβ receptor kinase) as expected based on published data†
- · No cardiotoxicities (valvulopathy) were noted with SRK-181
 - NOAEL for SRK-181 was the highest dose evaluated of 100 mg/kg QW

4-week GLP toxicology studies:

- Rats: NOAEL for SRK-181 was up to highest evaluated dose of 200 mg/kg QW
- Non-human primates: NOAEL for SRK-181 was up to highest evaluated dose of 300 mg/kg QW

Selectivity of SRK-181 offers potential to overcome toxicity and dose-limiting challenges of non-selective TGF^β pathway approaches

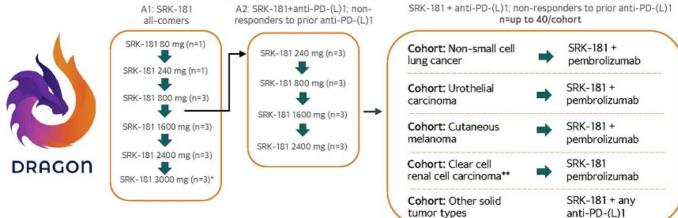
Preclinical data published in *Science Translational Medicine*. Martin CJ, et al. *Sci Transl Med* 2020 Mar 25;12(536): eaay8456. "Source: Anderton MJ, et al. Induction of heart valve lesions by small-molecule ALK5 inhibitors. *Toxicol Pathol.* 2011;39:916-924.; and Stauber AJ, et al. Nonclinical safety evaluation of a transforming growth factor β Receptor I kinase inhibitor in Fischer 344 rats and beagle dogs. *J Clin Pract.* 2014; 4:3.

DRAGON Phase 1 POC Trial to Evaluate SRK-181's Ability to Overcome Primary Resistance to Checkpoint Inhibitors





SRK-181 + anti-PD-(L)1; non-responders to prior anti-PD-(L)1



Note: In Part A, SRK-181 is administered q3w, with the exception of a 2000 mg q2w cohort in Part A1. In Part B, SRK-181 is administered at 1500 mg q3w for combination with anti-PD-(L)1 therapy dosed q3w (or at 1000 mg q2w for combination with anti-PD-[L]1 therapy dosed q2w)

A cohort of 2000 mg Q2W (n=3) was also evaluated.

**The clear cell RCC cohort will also explore the effects of SRK-181 in patients with relapsed response after anti-PD-(L)1 treatment.

NCT04291079 on www.clinicaltrials.gov.



DRAGON Part A: Preliminary Anti-Tumor Effects*

	2400 mg q3w 2400 mg q3w		Ovarian X Ovarian	Part A1 (n=19)
	2400 mg q3w 2400 mg q3w 2000 mg q2w 2000 mg q2w	Colorectal X Testicular Pancreatic	X Ovarian	 8 patients had best response of stable disease (SD)
Part A1	2000 mg q2w 800 mg q3w 1600 mg q3w 3000 mg q3w 3000 mg q3w 1600 mg q3w 3000 mg q3w	Pancreatic Colorectal Colorectal Colorectal Colorectal Colorectal		 3 ovarian cancer patients had best response of SD, with tumor regressions in 2 of these individuals
	80 mg q3w 1600 mg q3w	Primary Unknown Prostate		Part A2 (n=10)
	800 mg q3w 2000 mg q2w 3000 mg q3w 1600 mg q3w	Colorectal SCC Prostate Colorectal		 At 800 mg q3w, 1 partial response (PR) was observed in patient with
	240 mg q3w 800 mg q3w 1600 mg q3w	RCC	×Orophan	rynx anti-PD-1-resistant renal cell carcinoma (RCC)
Part A2	800 mg q3w 1600 mg q3w 240 mg q3w 1600 mg q3w 240 mg q3w 240 mg q3w 240 mg q3w 240 mg q3w	X Live X Melanoma X NSCLC X Oropharynx X RCC X Uterine X RCC	Clinical cutoff date: September 7, 2021 Assessments: Partial Response Progressive Disease Progressive Disease Progressive Disease Not Evaluated Ongoing Discontinued	sp + 4 patients had best response of 5D
	0	1 2 3	i 5 6 7 8 Months	9

Scholar Rock. 19

*Preliminary anti-tumor effects were assessed using RECIST1.1 and reported based upon local investigator reads

DRAGON Has Advanced to Part B to Test Proof of Concept for SRK-181 in Overcoming Anti-PD-(L)1 Resistance

- Part B dose selected based upon Part A data & PK modeling: 1500 mg q3w*
 - Estimated to offer drug exposure at levels exceeding those hypothesized as needed for anti-tumor effect based on preclinical data and PK modeling
- Part B encompasses multiple POC cohorts (enrolling up to 40 patients each)
 - Enrolling patients with primary resistance to anti-PD-(L)1 therapy
 - Enriched with solid tumor types for which it is hypothesized there may be higher potential for early efficacy signals based upon translational and preclinical insights
 - Additional Part B cohort of clear cell renal cell carcinoma (ccRCC) being added based on emerging insights, including preliminary data from Part A

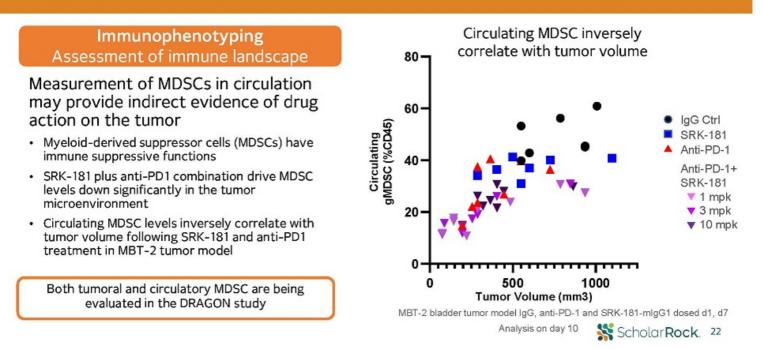
*For patients receiving anti-PD-(L)1 therapy dosed at q2w frequency, SRK-181 will be dosed at 1000 mg q2w	Scholar Pock	20
NCT04291079 on www.clinicaltrials.gov.	M Scholar Rock.	

Biomarker Strategies Employed in DRAGON Trial

Multiple tissue-based and circulating biomarker analyses to be evaluated in DRAGON study

TGFβ1 pathway evaluation Immunophenotyping Assessment of signaling pathway Assessment of immune landscape Examples: Histochemical characterization tumor Show evidence of the SRK-181 target immune contexture (e.g. CD8+) engagement · Classification of inflamed, excluded or e.g. circulating TGFβ1 levels immune desert tumors and tumor nests TGFβ pathway modulation: Ability of SRK-181 to overcome tumor e.g. Histochemical analysis of immune exclusion pSMAD · Analysis of immune response markers (e.g. e.g. RNA based TGFB gene PD-L1) signatures and pathway analyses · Changes to intra-tumoral and/or circulating immune cell contexture (MDSC)

Preclinical data provide scientific rationale to evaluate peripheral samples for evidence of SRK-181 activity





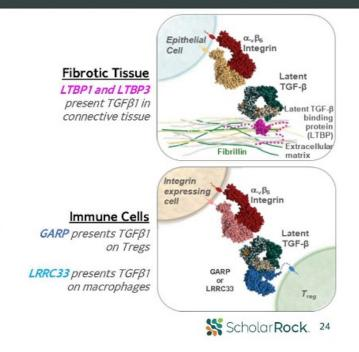
New Horizons in TGFβ Selectivity



Scholar Rock.

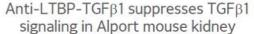
Selectively Targeting Large Latent Complexes To Achieve Context-Dependent TGF^β1 Inhibition

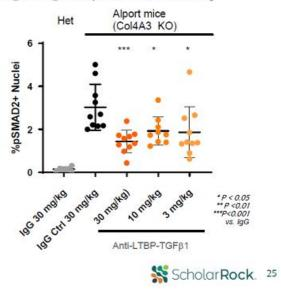
- Large latent complexes present TGFβ1 though covalent interaction with "presenting molecules" which are cell-type specific
 - LTBP1 and LTBP3 present TGFβ in connective tissue
 - GARP and LRRC33 present TGF β on the cell surface of immune cells
- Antibodies that *selectively* block TGFβ1 activation in different contexts may allow fine-tuning of therapeutic index
 - LTBP-selective targeting for fibrosis
 - · GARP/LLRC33-selective targeting for immunomodulation
- Scholar Rock has identified a portfolio of antibodies that selectively bind $\mathsf{TGF}\beta 1$ in a context dependent manner



Specificity for LTBP-Selective Context Maintains Anti-Fibrotic Activity

- Antifibrotic efficacy and safety demonstrated in multiple rodent models of kidney fibrosis with context selective LTBP-TGFβ1 antibody
- LTBP-selective inhibition is as effective as context-independent inhibition suggesting that LTBP-drive TGFβ1 is driving fibrosis
- · Rat adenine-deficient diet model:
 - Reduction of fibrosis observed via decrease in collagen and hydroxyproline staining
 - Improved kidney function observed via reduction of plasma BUN and creatinine
 - Significant reduction in multiple $\mathsf{TGF}\beta$ related profibrotic gene expression
- Mouse model of Alport's Disease (Col4A3-1-):
 - Suppression of SMAD2 phosphorylation; indicative of inhibition of TGFβ signaling





Portfolio Spanning All Stages of Discovery and Development

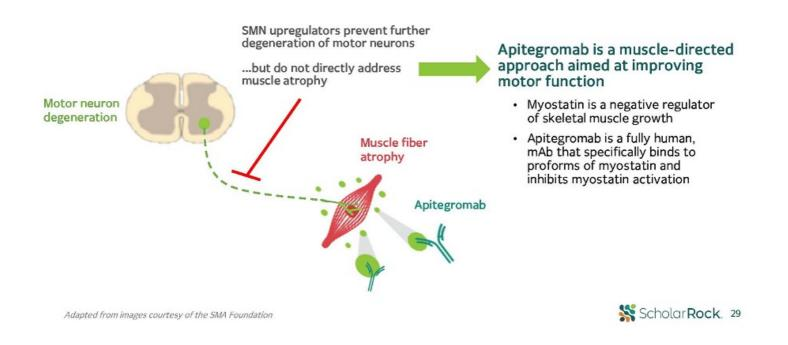
	2021	Q4	2022	Q1		Q2		Q3		Q4
<u>Apitegromab</u> Spinal Muscular			SAPI	PHIRE Phas	e 3 Trial					
Atrophy (SMA)	TOPAZ	extension	(55 of the 57 p	atients wh	o completea	TOPAZ 12-mon	th period co	ontinue to part	icipate in ti	ne extension)
Apitegromab		Continu	ed Studies to Ex	plore Oppor	tunities to Se	rve Broader SMA F	Population (e	g., Type 1 and a	mbulatory Si	NA)
Other Indications		Mult	iple opportunitie	es for additio	onal myostatir	-related indicatio	ns beyond SI	MA and muscula	r dystrophies	
SRK-181 Immuno-Oncology and Oncology	DRAGON Part A: dose escalation and continued follow-up	• Ur • Mr • No • Cl	N Part B: paral rothelial Carcir elanoma on-small Cell Li ear Cell Renal ther Solid Tum	ioma ung Cancer Cell Carcino	(NSCLC)	nultiple tumor t	ypes			
Preclinical/ Platform		• T(tinue to discov GFβ1 in Fibrosi GMc (BMP6 Co	s (LTBP) -Receptor)		cal programs				
		• A	dditional Early	Programs					Sc 😽	holar Rock .



Apitegromab: Pairing the latent form with important translational insights

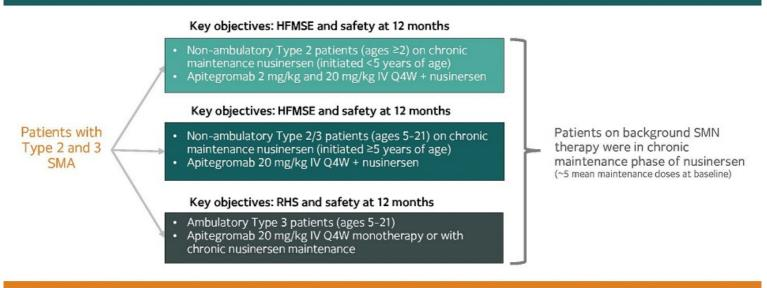
Scholar Rock's Guiding Principles for Neuromuscular Indication Selection	
Younger population	Genetic disorder with onset in childhood
At least partially intact innervation and no structural muscle abnormalities	Partial neural connectivity and atrophied muscles that largely retain structural integrity
Need for increase in fast-twitch muscle fibers	Substantial deficit in fast-twitch fibers
Clinical trial endpoint driven by fast-twitch fiber function	Fast-twitch fiber function has a prominent role in SMA outcome measures

Apitegromab: Muscle-Directed Therapy Aimed at Complementing SMN Upregulators



Apitegromab Phase 2 Trial Design





55 of the 57* patients who completed TOPAZ 12-month period continue to participate in the extension

*Excludes one patient from Cohort 1 that discontinued from the trial

Baseline Characteristics Nusinersen-treated patients well into chronic maintenance phase



	Non-Ambulatory, Ages ≥2 and initiated nusinersen <5 years		Non-Ambulatory, Ages 5-21	Ambulatory, Ages 5-21			
	20 mg/kg +nusinersen	2 mg/kg +nusinersen	Pooled	20 mg/kg +nusinersen	20 mg/kg monotherapy	20 mg/kg +nusinersen	Pooled
Ν	10	10	20	15	11	12	23
Mean age at baseline (min, max)	3.8 (2, 6)	4.1 (2, 6)	4.0 (2, 6)	11.7 (8, 19)	12.1 (7, 19)	13.1 (7, 21)	12.6 (7, 21)
Mean RHS score (min, max)					47.6 (26, 63)	51.3 (43, 62)	49.6 (26, 63)
Mean HFMSE score (min, max)	23.5 (14, 42)	26.1 (12, 44)	24.8 (12, 44)	22.7 (13, 39)			
Mean # of nusinersen maintenance doses (min, max)	5.4 (3, 8)	5.5 (2, 9)	5.5 (2, 9)	5.1 (2, 9)	N/A	5.6 (2, 8)	N/A
SMN2 Gene Copy* (#, %)							
2	1 (10%)	1 (10%)	2 (10%)		1 (9%)	0 (0%)	1 (4%)
3	8 (80%)	8 (80%)	16 (80%)	11 (73%)	4 (36%)	9 (75%)	13 (57%)
4	0 (0%)	1 (10%)	1 (5%)	2 (13%)	4 (36%)	1 (8%)	5 (22%)
Discontinuation(s)	0	0	0	0	0	1**	1**

*Data not available for all patients **Patient who discontinued study for reasons unrelated to study drug HFMSE=Hammersmith Functional Motor Scale Expanded; RHS=Revised Hammersmith Scale

Data on file. Scholar Rock, Inc. Cambridge, MA



Non-Ambulatory Type 2 Cohort: Initiated nusinersen age <5

TOPAZ

Apitegromab (20 mg/kg) + nusinersen	n=8
Mean change from baseline in HFMSE (95% CI)	+7.1 (1.8, 12.5)
# (%) patients achieving:	
≥1-pt increase in HFMSE	7/8 (88%)
≥3-pt increase in HFMSE	5/8 (63%)
≥5-pt increase in HFMSE	5/8 (63%)
Baseline characteristics: mean (min, max)	n=10
Age	3.8 (2, 6)
HFMSE score	23.5 (14, 42)
# of nusinersen maintenance doses	5.4 (3, 8)

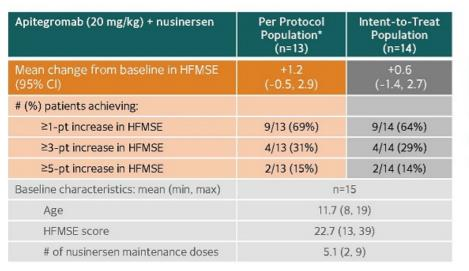
Sizable increases in HFMSE observed in patients already treated with chronic maintenance nusinersen

- 88% (7/8) improved
- 63% (5/8) with ≥5-point increase
- 38% (3/8) with >10-point increase
- Continuous and durable improvements observed through 12-months of treatment





Non-Ambulatory Type 2/3 Cohort: Initiated nusinersen age ≥5



Majority of patients improved in HFMSE (despite initiating background nusinersen age ≥5)

- ~2/3 with ≥1-point increase
- ~30% with ≥3-point increase
- Durability of effect observed through 12-months of treatment

*Patient had concomitant exposure to an acetylcholinesterase inhibitor, which was not permitted per the TOPAZ trial protocol Data on file. Scholar Rock, Inc. Cambridge, MA



TOPAZ

Majority of Ambulatory Patients Maintained or Improved in RHS Score from Baseline

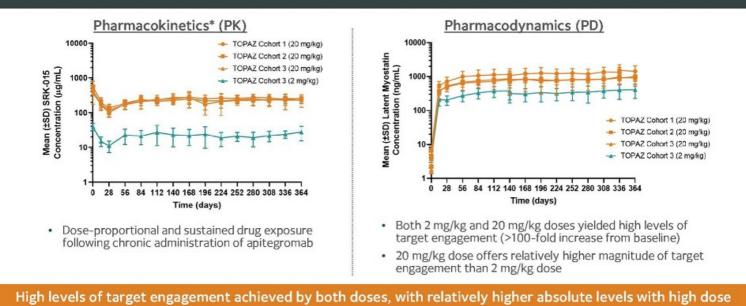
	Apitegromab 20 mg/kg monotherapy	Apitegromab 20 mg/kg + nusinersen
Mean change from baseline in RHS (95% CI)	-0.4 (-3.9, 3.1)	-0.3 (-2.0, 1.4)
# (%) patients achieving:		
≥0-pt increase in RHS	6/11 (55%)	7/12 (58%)
≥1-pt increase in RHS	4/11 (36%)	5/12 (42%)
≥3-pt increase in RHS	3/11 (27%)	2/12 (17%)
Baseline characteristics: mean (min, max)	n=11	n=12
Age	12.1 (7, 19)	13.1 (7, 21)
HFMSE score	47.6 (26, 63)	51.3 (43, 62)
# of nusinersen maintenance doses	n/a	5.6 (2, 8)

Majority maintained or improved

- 57% (13/23) with ≥0-point increase
- 39% (9/23) with ≥1-point increase
- Up to 8-point increase observed
- Results contrast with declines typically observed with natural history of ambulatory patients

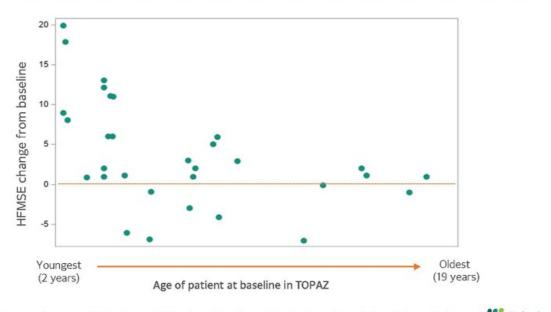
Data on file. Scholar Rock, Inc. Cambridge, MA

Pharmacokinetic and Pharmacodynamic Data are Supportive of Clinically Observed Effects



*Starting at day 28, measures are pre-dose trough levels Data on file. Scholar Rock, Inc. Cambridge, MA

HFMSE Improvements Observed Across Age Range of Non-Ambulatory Patients with Relatively Larger Gains from Earlier Treatment



*Pooled cohorts of non-ambulatory patients treated with apitegromab 20 mg/kg and 2 mg/kg; excludes 4 patients who each missed 3 doses of apitegromab SChOLOR Rock. 36 due to COVID-19-related site access restrictions and were not included in the primary (intent-to-treat) analysis. Data on file. Scholar Rock, Inc. Cambridge, MA

TOPAZ Age 2-12 Exploratory Analysis (Non-Ambulatory Type 2/3 SMA)



Analysis overview*:

- Pooled patients (n =16) of age 2-12 years from the intent-to-treat population of the two non-ambulatory cohorts
 - 1) Nusinersen initiated at age < 5 years: n = 8
 - 2) Nusinersen initiated at age \geq 5 years: n = 8
- 12 months of apitegromab 20 mg/kg as add-on to background nusinersen
- · Patients were all in chronic maintenance phase of nusinersen
- HFMSE change from baseline

*Exploratory, post hoc analysis

TOPAZ Age 2-12 Analysis* in Pooled Non-Ambulatory Cohorts *Transformative Potential as Add-on for Apitegromab*



Non-Ambulatory Type 2/3 SMA (Apitegromab 20 mg/kg; Intent-to-Treat Population)	Age 2-12 years (n=16)	
Mean HFMSE change from baseline (95% CI)	+4.4 (1.3, 7.4)	
# (%) patients with \geq 1-pt increase in HFMSE	13/16 (81%)	
# (%) patients with \geq 3-pt increase in HFMSE	9/16 (56%)	
• Mean HEMSE increase of 4.4 points with majority ever	rioncing > 2 point increases on to	

Mean HFMSE increase of 4.4 points, with majority experiencing
 <u>></u> 3-point increases on top
 of background SMN therapy

 HFMSE gains also notable in subset of individuals in this analysis who had started background nusinersen at age ≥ 5: 75% (6/8) with ≥ 1-point increase and 50% (4/8) with ≥ 3-point increase

* Exploratory, post hoc analysis

SAPPHIRE Details



Main population	 Age 2-12, non-ambulatory Type 2 and Type 3 SMA Chronic maintenance phase of SMN Rx (minimum prior duration of treatment before screening of 10 mo's for nusinersen or 6 mo's for risdiplam) Stratified randomization to ensure balanced allocation: 1) age at SMN Rx initiation (age < 5 vs age ≥ 5) 2) background SMN Rx (nusinersen vs. risdiplam)
Endpoints	 Primary efficacy: HFMSE Add'l efficacy measures: RULM, WHO, other outcome measures Safety, PK/PD, ADA
Analysis	 Topline readout based upon main efficacy population (age 2-12) and focused upon apitegromab 20 mg/kg* vs. placebo Interim analysis opportunity when ≥ 50% of patients in main efficacy population have completed 12 months
Additional Data Opportunities	 Open-label extension (after patients complete 12-month period); focused upon safety & exploratory longer-term efficacy Exploratory population (age 13-21): n=48 (2:1 randomization between apitegromab 20 mg/kg vs placebo, as add-on to background SMN Rx); focused upon safety & exploratory efficacy
*To control type Lerror caused	by multiple comparisons, the efficacy analysis will first compare the anitegromab 20 mg/kg arm against

*To control type I error caused by multiple comparisons, the efficacy analysis will first compare the apitegromab 20 mg/kg arm against placebo before any testing of apitegromab 10 mg/kg against placebo \$\$ Scholar Rock. 39

Increases in HFMSE Not Correlated with Duration of Prior Nusinersen Treatment

Change in HFMSE Not Correlated With Number of Nusinersen Maintenance Doses (post-hoc analysis of TOPAZ non-ambulatory patients) 20 HFMSE change from baseline 15 10 5 0 -5 -10 # of maintenance nusinersen doses 9 2 ▶ 5 (~2 years) (~3 years) (~10 months)

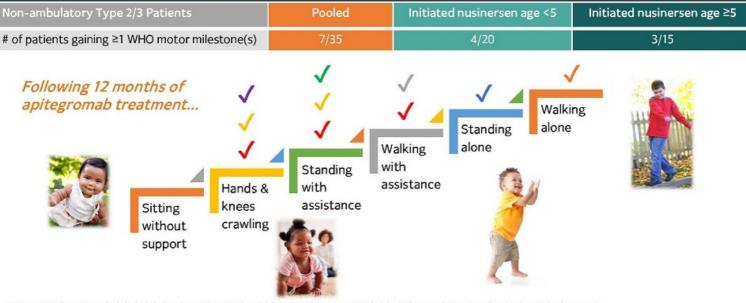
Further data suggesting increases in HFMSE may be attributable to apitegromab

- No correlation between duration of prior nusinersen treatment and change in HFMSE
- Patients in TOPAZ were already in chronic maintenance phase of nusinersen (mean of ~2 years at enrollment)

Data on file. Scholar Rock, Inc. Cambridge, MA



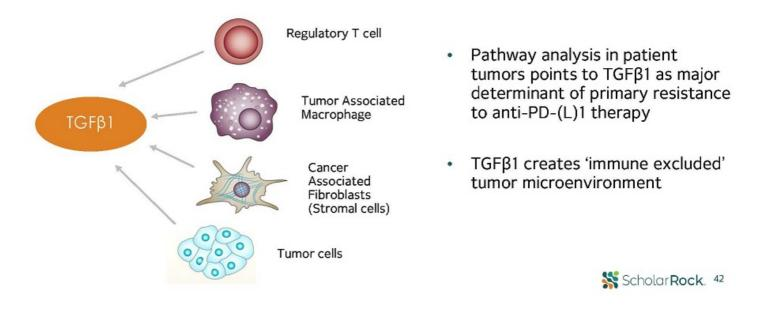
WHO Motor Development Milestone Achievements Further Support Apitegromab's Potential to Improve Motor Function



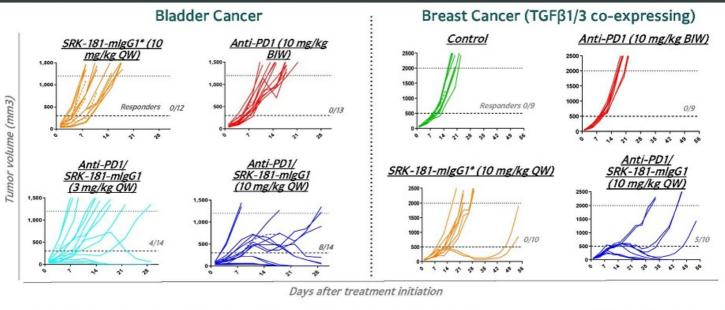
WHO motor milestone analysis included all patients who completed the 12-month treatment period, including 4 patients who missed 3 doses of apitegromab due to COVID-19-related site access restrictions. Median baseline score for both non-ambulatory cohorts was 1.0. 1 patient (initiated nusinersen age ≥5) gained 2 new motor milestones and 1 patient (initiated nusinersen age <5, 20 mg/kg) gained 3 new motor milestones \$\$\$ Scholar Rock. 41 Pictures are not of patients with SMA and are not meant to be representative of patients with SMA. Data on file. Scholar Rock, Inc. Cambridge, MA.

Inhibition of TGFβ1: Multipronged Approach for Immuno-Oncology

TGFβ1 is a key driver of immune system evasion by cancer cells

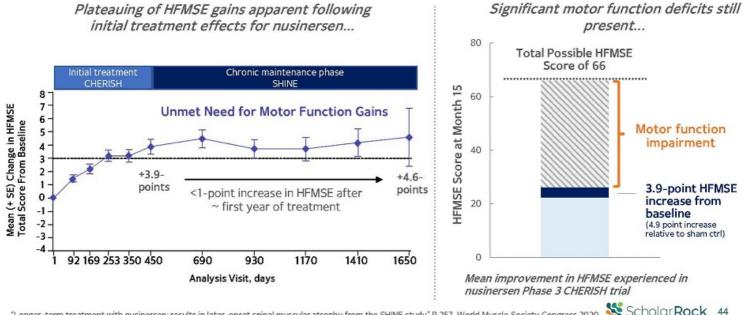


TGFβ1 Blockade with SRK-181-mlgG1 Rendered Preclinical Tumor Models Susceptible to Anti-PD1 Therapy



Preclinical data published in *Science Translational Medicine*. Martin CJ, et al. *Sci Transl Med*. 2020 Mar 25;12(536):eaay8456. https://scholarrock.com/platform/publications/. **SRK-181-mlgG1 is the murine version of SRK-181; responder defined as tumor size <25% endpoint volume at study end*.

Patients with Type 2 and 3 SMA Continue to Experience Major Functional Deficits Despite Improvement from SMN Therapy*

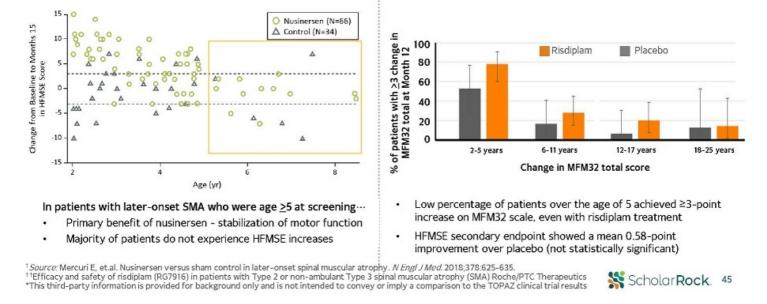


"Longer-term treatment with nusinersen: results in later-onset spinal muscular atrophy from the SHINE study" P.257, World Muscle Society Congress 2020 SCHOLAR Rock. 44 This third-party information is provided for background only and is not intended to convey or imply a comparison to the TOPAZ clinical trial results.

Non-Ambulatory Type 2/3 SMA: Majority of Patients Started on SMN Rx After Age 5 Do Not Experience Motor Function Increases*

Nusinersen CHERISH Trial in Later-Onset SMA[†]

Risdiplam SUNFISH Trial in Later-Onset SMA^{††}



Safety Results from TOPAZ 12-Month Top-Line Analysis Support Evaluation of Apitegromab in Phase 3 Trial

Treatment-emergent adverse events (TEAEs)	Apitegromab 2 mg/kg (n=10)	Apitegromab 20 mg/kg (n=48)	Total (n=58)
Any TEAE	9 (90.0%)	44 (91.7%)	53 (91.4%)
Any Serious TEAE	1 (10.0%)	4 (8.3%)	5 (8.6%)
Any TEAE leading to study drug discontinuation	0 (0.0%)	1 (2.1%)	1 (1.7%)
Any Grade 3 (severe) or higher TEAE	0 (0.0%)	3 (6.2%)	3 (5.2%)

- Five most frequently reported TEAEs*: Headache (24%), pyrexia (22%), upper respiratory tract infection (22%), cough (22%), and nasopharyngitis (21%).
- SAEs, Grade 3 AEs and AE leading to early study discontinuation were all assessed by investigators as unrelated to study drug
- Anti-drug antibodies (ADA) were present at low titers following apitegromab treatment in 3 out of 58 enrolled patients. No apparent impact on drug exposure was observed and was not associated with any hypersensitivity reactions.

Incidence and severity of AEs were consistent with the underlying patient population and background therapy

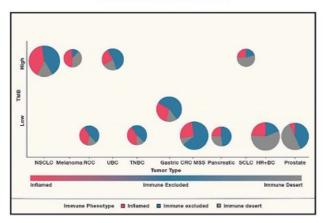
Treatment-emergent adverse events (TEAEs) are defined as AEs that start after the first dose of study drug or start prior to the administration of study drug and worsen in severity/grade or relationship to investigational medication after the administration of study drug. *TEAE rates are across all patients in TOPAZ trial Data on file. Scholar Rock, Inc. Cambridge, MA

Significant Interest in Potential Role of TGF β Inhibition in Immuno-Oncology

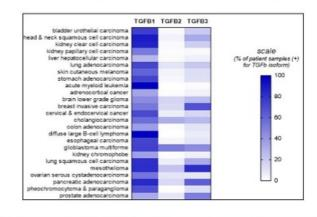
Nature (online), Feb. 14, 2018.	Cell Article	
ΓGFβ attenuates tumour response to PD-L1 blockade by contributing to exclusion of T cells anjeev Mariathasan ^{1*} , Shannon J. Turley ^{3*} , Dorothee Nickles ^{3*} , Alessandra Castiglion ¹ , Kobe Yusen ¹ , Yudei Wang ¹ , dward E. Kadel III ⁴ , Hartmut Koeppen ¹ , Billan L. Astaria ¹ , Katało Otasa ² , Suchi flungihutowała ¹ , Romain Banchereau ¹ , ngał Yang ¹ , Yingtui Guan ¹ , Cocile Chalouni ¹ , James Zial ¹ , Yasin Senbabaoglu ¹ , Steve Liangdou ¹ , Johannes Riegler ¹ , Here Hung ¹ , Steve Liange ¹ , Johannes Riegler ¹ ,	Genomic and Transcriptomic Features of Response to Anti-PD-1 Therapy in Metastatic Melanoma Authors Willy Hugo, Jesse M. Zaretsky, Lu Sun, Douglas B. Johnson, Antoni Ribas Roger S. Lo <u>Volume 165. Issue 1</u> , 24 March 2016, Pages 35-44	
ichard A. D. Carano ¹ , Pontus Eriksson ² , Mattias Höglund ² , Loan Somarriba ³ , Daniel ⁴ L. Halligan ³ , Michiel S. van der He ohann Lorior ⁶ , Jonathan E. Rosenberg ⁶ , Lawrence Fong ² , Ira Mellman ¹ , Daniel S. Chen ¹ , Marjorie Green ¹ , Christina Der regg D. Fine ¹ , Priti S. Hegde ¹ , Richard Bourgon ¹ & Thomas Powles ⁸		
February 2019: "GSK and Merck KGaA, Darmstadt, Germany announce global alliance to jointly develop and	TGFβ biology in cancer progression and immunotherapy	
 commercialise M7824, a novel immunotherapy with potential in multiple difficult-to-treat cancers" €300 million upfront and up to €3.7 billion total 	Rik Derynck ^{1,2,3} , Shannon J. Turley ^s and Rosemary J. Akhursto ^{2,3} July 24, 2020: https://doi.org/10.1038/ s41571-020-0403-1	
une 2019: "Merck to Acquire Tilos Therapeutics: Merck Gains Portfolio of Investigational Antibodies Modulating TGFβ"	August 2020: "Bristol Myers Squibb Enters Agreement to Acquire Forbius TGF-beta Program"	
\$773 million total potential deal value	Scholar Rock	

Emerging Evidence Implicates TGFβ1 as Driving Primary Resistance to Checkpoint Inhibitors

Substantial % of solid tumors exhibit immune exclusion



Cancer Genome Atlas RNAseq analysis of >10,000 samples spanning 33 tumor types*



Human Tumor Analyses Reveal TGFβ1 as Most Likely Driver of TGFβ Signaling Pathway in Cancers

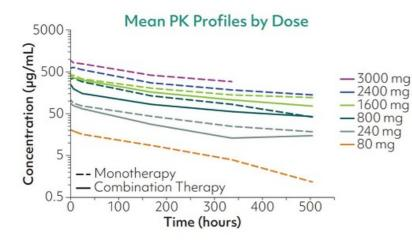
¹Priti H, et al. Top 10 challenges in cancer immunotherapy. *Immunity*. 2020 Jan 14:52(1):17–35. https://doi.org/10.1016/j.immuni.2019.12.011. *Source: National Cancer Institute - Cancer Genome Atlas Program.

DRAGON Part A: Dose Escalation Update and Safety Data

- Median number of prior lines of therapy was 4 (range 1, 9) for Part A1 and 4 (range 2, 6) for Part A2
- No dose-limiting toxicities have been observed with SRK-181 in Part A (as of Oct. 12, 2021), evaluating doses as high as the following thus far:
 - Part A1 : doses up to 3000 mg Q3W and 2000 mg Q2W as a monotherapy
 - Part A2: 1600 mg Q3W in combination with anti-PD-(L)1 therapy
- Most common (>10%) treatment-related TEAEs* of any grade were fatigue, decreased appetite, and nausea (Part A1) and rash maculo-papular (Part A2)

*TEAE = treatment-emergent adverse event

DRAGON Part A: Preliminary Pharmacokinetics (PK) Summary of SRK-181



- SRK-181 displayed typical monoclonal antibody PK characteristics
- Based on a power model, doseproportional PK was observed for SRK-181
- The T_{1/2} of SRK-181 was 5.4 to 10.7 days