# UNITED STATES SECURITIES AND EXCHANGE COMMISSION Washington, D.C. 20549

FORM 8-K

### **CURRENT REPORT**

#### Pursuant to Section 13 or 15(d) of the Securities Exchange Act of 1934

Date of Report (Date of earliest event Reported): January 13, 2020

#### **Scholar Rock Holding Corporation**

(Exact Name of Registrant as Specified in Charter)

**Delaware** (State or Other Jurisdiction of Incorporation)

001-38501

82-3750435

of Incorporation) (Commission File Number)

(I.R.S. Employer Identification Number)

620 Memorial Drive, 2nd Floor, Cambridge, MA 02139

(Address of Principal Executive Offices) (Zip Code)

(857) 259-3860

(Registrant's telephone number, including area code)

(Former name or former address, if changed since last report)

Check the appropriate box below if the	Form 8-K filing is intended to simu	ultaneously satisfy the filing o	bligation of the registrant u	nder any of the following
provisions:				

Written communications pursuant to Rule 425 under the Securities Act (17 CFR 230.425)
Soliciting material pursuant to Rule 14a-12 under the Exchange Act (17 CFR 240.14a-12)
Pre-commencement communications pursuant to Rule 14d-2(b) under the Exchange Act (17 CFR 240.14d-2(b))
Pre-commencement communications pursuant to Rule 13e-4(c) under the Exchange Act (17 CFR 240.13e-4(c))

Securities registered pursuant to Section 12(b) of the Act:

Title of each class	Trading Symbol(s)	Name of each exchange on which registered		
Common Stock, par value \$0.001 per share	SRRK	Nasdaq Global Select Market		

Indicate by check mark whether the registrant is an emerging growth company as defined in Rule 405 of the Securities Act of 1933 (17 CFR §230.405) or Rule 12b-2 of the Securities Exchange Act of 1934 (17 CFR §240.12b-2). Emerging growth company ⊠

If an emerging growth company, indicate by check mark if the registrant has elected not to use the extended transition period for complying with any new or revised financial accounting standards provided pursuant to Section 13(a) of the Exchange Act.

#### Item 7.01. Regulation FD Disclosure.

Scholar Rock Holding Corporation (the "Company") will be conducting meetings with investors attending the 38<sup>th</sup> Annual J.P. Morgan Healthcare Conference in San Francisco beginning on January 13, 2020. As part of these meetings, the Company will deliver the slide presentation furnished to this report as Exhibit 99.1.

The information in this report furnished pursuant to Item 7.01 and Exhibit 99.1 shall not be deemed "filed" for the purposes of Section 18 of the Securities Exchange Act of 1934, as amended (the "Exchange Act"), or otherwise subject to the liabilities of that section. It may only be incorporated by reference in another filing under the Exchange Act or the Securities Act of 1933, as amended, if such subsequent filing specifically references the information furnished pursuant to Item 7.01 and Exhibit 99.1 of this report.

### Item 9.01. Financial Statements and Exhibits.

(d) Exhibits

99.1

Exhibit No. Description

Investor presentation furnished by Scholar Rock Holding Corporation on January 13, 2020

### **SIGNATURE**

Pursuant to the requirements of the Securities Exchange Act of 1934, the registrant has duly caused this report to be signed on its behalf by the undersigned hereunto duly authorized.

### **Scholar Rock Holding Corporation**

Date: January 13, 2020 By:  $\frac{\sqrt{s}}{\text{Junlin Ho}}$  Junlin Ho

Vice President, Head of Corporate Legal



# Deep Insights Impactful Medicines

January 2020

### **Disclaimers**

SCHOLAR ROCK

Various statements in this presentation concerning Scholar Rock's future expectations, plans and prospects, including without limitation, Scholar Rock's expectations regarding its strategy, its product candidate selection and development timing, including timing for the initiation of and reporting results from its clinical trials for its product candidates, its disease indication selection and timing for such selection, the ability of SRK-015 to affect the treatment of patients suffering from Spinal Muscular Atrophy (SMA) either as a monotherapy or in conjunction with the current standard of care, the ability of SRK-181 to affect the treatment of cancer patients in a manner consistent with preclinical data constitute forward-looking statements for the purposes of the safe harbor provisions under The Private Securities Litigation Reform Act of 1995. The use of words such as "may," "might," "will," "should," "expect," "plan," "anticipate," "believe," "estimate," "target," "project," "intend," "future," "potential," or "continue," and other similar expressions are intended to identify such forward looking statements. Actual results may differ materially from those indicated by these forward-looking statements as a result of various important factors, including, without limitation, Scholar Rock's ability to provide the financial support and resources necessary to identify and develop multiple product candidates on the expected timeline, competition from others developing products for similar uses, the preliminary nature of interim clinical data, Scholar Rock's ability to obtain, maintain and protect its intellectual property, Scholar Rock's dependence on third parties for development and manufacture of product candidates including to supply any clinical trials, and Scholar Rock's ability to manage expenses and to obtain additional funding when needed to support its business activities and establish and maintain strategic business alliances and new business initiatives as well as those risks more fully discussed in the section entitled "Risk Factors" in the Quarterly Report on Form 10-Q for the quarter ended September 30, 2019, which is on file with the Securities and Exchange Commission, as well as discussions of potential risks, uncertainties, and other important factors in Scholar Rock's subsequent filings with the Securities and Exchange Commission. Any forward-looking statements represent Scholar Rock's views only as of today and should not be relied upon as representing its views as of any subsequent date. Scholar Rock explicitly disclaims any obligation to update any forward-looking statements unless required by law.

© Scholar Rock, Inc. All rights reserved. January 2020.

### Our Purpose

Relentlessly focused on seeing new possibilities in validated biologies and antibody technologies to allow us to move with speed and urgency to deliver transformative medicines to patients with devastating diseases



### **Revolutionary Approach**

- · First company to successfully target growth factor precursors
- · Pursue high value targets proven challenging for traditional non-selective approaches
- · Focus on biologically validated targets using proven modality (mAbs)
- Leverage protein science and antibody expertise to develop high-impact medicines for patients suffering neuromuscular disorders, cancer, fibrosis and anemia
- · Develop broad IP portfolio covering compositions and methods

### **Differentiated Pipeline Portfolio**

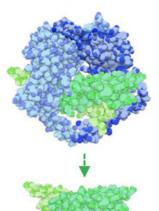
- · Two lead product candidates, SRK-015 and SRK-181, in clinical development in 2020
- · Multiple clinical read-outs offer near-term value inflection points
- · Potential to expand pipeline with additional indications for each product candidate
- Strategic fibrosis collaboration with Gilead to develop potent and selective inhibitors of latent TGFβ activation
- · Applying expertise across the TGFβ superfamily and beyond

.

### Differentiated Approach to Highly Sought After Growth Factors Implicated in Devastating Diseases

### Scholar Rock's Target

**Growth Factor Precursor (Latent Form)** 



Targeting the activation of growth factor precursors to:

- Optimize potency and selectivity
- Localize effect

**Traditional Target** "Mature" Growth Factor

### **Spinal Muscular Atrophy**

SRK-015: Inhibitor of latent myostatin activation

Phase 2 Trial Ongoing TOPAZ



### Immuno-Oncology

SRK-181: Inhibitor of latent TGF\$1 activation

Phase 1 Proof-of-Concept trial to initiate in 1Q20

### Fibrosis

Inhibitors of latent TGFB activation

Advancing collaboration with Gilead towards product candidate selection

Growing number of preclinical and clinical successes using Scholar Rock's differentiated approach

SCHOLAR ROCK

## 2019: Year of Execution and Progress

Advanced SRK-015 Towards Phase 2 Proof-of-Concept Data

- Initiated and completed enrollment in TOPAZ Phase 2 proof-of-concept trial
  - 3 cohorts of patients with Type 2 and Type 3 SMA
- Announced compelling preliminary PK/PD data from TOPAZ trial
- · Presented positive data from Phase 1 healthy volunteer trial

Accelerated SRK-181 Towards Phase 1 Proof-of-Concept Trial

- Filed SRK-181 IND to FDA and plan to initiate a Phase 1 POC trial in patients with solid tumors in 1Q20
- Presented highly encouraging preclinical data in immuno-oncology with potent and selective inhibitor of latent TGFβ1 activation
- · Completed pilot rat tox study demonstrating differentiated preclinical safety profile

Achieved First Milestone in Gilead Fibrosis Collaboration

- Advanced collaboration with successful demonstration of efficacy in preclinical in vivo proof-of-concept studies in fibrotic indications
- Earned \$25M milestone; eligible to receive up to an additional \$1,425M in potential payments from Gilead

SCHOLAR ROCK

,

1Q20 Mid-2020 2H20 4Q20-1Q21 Throughout 2021

#### Initiation of SRK-181 Phase 1 POC trial

- Two part trial with dose escalation (Part A) and dose expansion cohorts (Part B)
- Patients with locally advanced or metastatic solid tumors
- Exhibit primary resistance to anti-PD-(L)1 antibodies
- Evaluate multiple cancers, such as urothelial carcinoma, melanoma, and NSCLC, in combination with an approved anti-PD-(L)1 therapy

Interim efficacy and safety results from SRK-015 TOPAZ trial

- All 3 fully enrolled cohorts
- 6 months of treatment exposure

Initial clinical data from SRK-181 Phase 1 POC trial

Part A clinical data

Top-line 12-month results from SRK-015 TOPAZ trial

- Full 12-month treatment period
- Patients eligible to continue treatment for an additional 12 months

Clinical response and safety data from SRK-181 Phase 1 POC trial

Part B clinical data

SCHOLAR ROCK

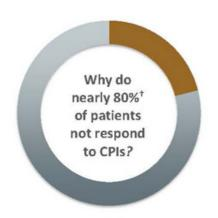
# Building Differentiated Pipeline; Pairing Revolutionary Approach with Proven Modality

	Discovery / Early Preclinical	Preclinical	Phase 1	Phase 2	Phase 3	Rights / Partner	Next Anticipated Milestones
Internal Proprietary Programs							
SRK-015 (Pro/Latent Myostatin) Spinal Muscular Atrophy (SMA)						SCHOLAR ROCK	Interim Efficacy and Safety Results Mid-2020 TOPAZ
SRK-015 Myostatin-Related Disorders						SOIOURIDO	Identify Next Indication in 2020
SRK-181 (Latent TGF61 Context Independent) Immuno-Oncology						SCHOLAR ROCK	Initiate Phase 1 Trial in Patients with Solid Tumors in 1Q20
SRK-181 Oncology						SCHOLA ROCK	
Immuno-Oncology (Latent TGF61 Immune Cell)						SONOLAN ROCK	
Oncology (Latent TGF61 Immune Cell)						SCHOLAR ROCK	
Iron-restricted anemias (RGMc - BMP6 Signaling Pathway)	2 X.00					SCHOOL ROLL	Nominate Product Candidate in 2020
Partnered Programs							
Fibrosis (Latent TGF61 Context-Independent)						<b> </b>	
Fibrosis (Latent TGF61 / LTBP1 & LTBP3)						<b>GILEAD</b>	
Fibrosis (Undisclosed Program)						<b>Ø</b> GILEAD	
Oncology/Immuno-Oncology (Latent TGF61 / GARP) CHOLAR ROCK						Janssen Biotech, Inc.	

# SRK-181: Potential Transformative Backbone for a New Era of Cancer Immunotherapy



# Human Tumor Analyses Reveal TGFβ as Key Determinant of Primary Resistance to Checkpoint Inhibitor (CPI) Therapies



### TGF\$1 creates "immune-excluded" tumor microenvironment

Nature (on-line), Feb. 14, 2018

# TGFβ attenuates tumour response to PD-L1 blockade by contributing to exclusion of T cells

Sanjeev Mariathasan<sup>18</sup>, Shanmon J. Turley<sup>18</sup>, Docothee Nicklee<sup>18</sup>, Alessandra Castiglioni, Yoko Yuoni, Yulei Wangi, Elwand E. Kadei Illi, Harmun Koeppeni, Jillian L. Asuntiai, Rafael Cutasi, Suchia Jianghamwalai, Jianman Banchereani, Vigati Yangi, Yinghui Crami, Cecile Chatomii, James Tiei, Yasin Senhahangini, Yeppen Santoroi, Daniel Sheimsoni, efferty Huari, Jennifer M. Giltannoi, Andrew A. Fiercei, Kanthryn Mesly, Steve Llanopioni, Johannes Rickei, Chatanoi, Chatena, Chatanoi, A. D. Caranoi, Pontus Enicesoni, Martiasi Bighandi, Lon Somarribai, Daniel S. Illigani, Michiel S. van der Heijdeni, Channois Kangi, James J. Landini, James J. Landini, James J. Landini, James J. Jianes J. Cheni, Marjorie Greeni, Christina Derfethi, Gregg D. Finei, Print S. Hegdei, Richard Bourgoni & Thomas Powles<sup>8</sup>

Cell

Article

# Genomic and Transcriptomic Features of Response to Anti-PD-1 Therapy in Metastatic Melanoma

Authors

Willy Hugo, Jesse M. Zaretsky, Lu Sun, ..., Douglas B. Johnson, Antoni Ribas, Roger S. Lo Volume 165, Issue 1, 24 March 2016, Pages 35-44

Clinically-derived rationale points to significant opportunity to increase checkpoint therapy responses

† Source: Carretero-Gonzalez et al. (2018) Oncotarget 9:8706-8715

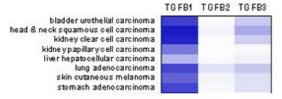
SCHOLAR ROCK Meta-analysis of twelve randomized trials with control arm or adequate safety profile (includes nivolumab, pembrolizumab, and atezolizumab)

# Implicating TGF\(\beta\)1 as the Resistance Culprit and Selecting Preclinical Models with Clinically Relevant Features

# TGFB1 is most likely driver of TGFB pathway signaling in human cancers

- TGFβ1 most prevalent isoform in most human cancers
- TGFβ1 expression correlates with TGFβ pathway activity in tumors

Cancer Genome Atlas RNAseq analysis of >10,000 samples spanning 33 tumor types†



### Matching syngeneic mouse tumor models to human tumor biology<sup>††</sup>

Phenotype of Resistant Human Tumors in aPD-(L)1 Therapies

- · Immune exclusion
- . Minimal or no response to anti-PD-(L)1
- High TGFβ1 over TGFβ2/3 expression
- Evidence for TGFβ signaling



#### Selection Criteria for Mouse Tumor Models

- · Immune exclusion
- · Minimal or no response to anti-PD-(L)1
- High TGFβ1 over TGFβ2/3 expression
- Evidence for TGFβ signaling

Aim to pick the right target and improve likelihood of translatability from preclinical models to patients

†Source: National Cancer Institute - Cancer Genome Atlas Program

SCHOLAR ROCK ††Source: Mariathasan, Turley, et.al TGFβ attenuates tumour response to PD-L1 blockade by contributing to exclusion of T cells, Nature (online), Feb 2018

# Differentiated Approach with SRK-181

- Fully human mAb
- Potent and selective inhibitor of latent TGF61 activation
- Minimal or no binding to latent TGF62 and TGF63 isoforms
- Designed for exquisite selectivity for TGF61 to avoid the cardiac tox often seen with traditional, lessselective approaches



# Strong preclinical data shows potential of SRK-181 in overcoming primary resistance to checkpoints

- ~80% of patients with metastatic solid tumors do not respond to CPIs<sup>†</sup>
- Strong human translational data and preclinical models implicate TGFβ as key culprit in primary resistance to CPIs<sup>††</sup>
- Exquisite selectivity of SRK-181 offers potential to reduce toxicity and avoid dose-limiting challenges
- Rationally designed preclinical studies\* demonstrate potential of SRK-181 in overcoming primary resistance

### SRK-181 IND submitted; plan to initiate Phase 1 POC trial in 1Q20

· Opportunities for data read-outs in 2H20 and 2021

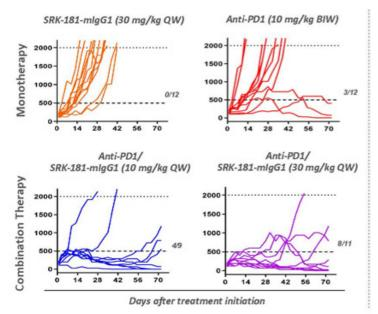
# Preclinical efficacy and safety results point toward a clinically feasible path forward

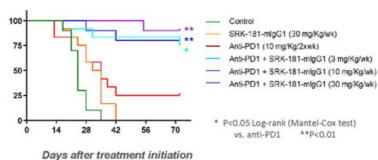
Refer to posters presented at SITC (Nov 2018) and AACR (April 2019) available at <a href="https://www.scholarrock.com">www.scholarrock.com</a> Source: Carretero-Gonzalez et al. (2018) Oncotarget 9:8706-8715

<sup>1†</sup>Source: Mariathasan, Turley, et.al TGF8 attenuates tumour response to PD-L1 blockade by contributing to exclusion of T cells, Nature (online), Feb 2018

# TGFβ1 Blockade with SRK-181-mlgG1 Rendered Preclinical Tumor Models Susceptible to Anti-PD1 Therapy

### Cloudman S91 melanoma model: Combination treatment led to tumor regression and survival benefit



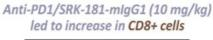


Similar results demonstrated in bladder model and breast cancer model (TGFβ1/3 co-expressing)

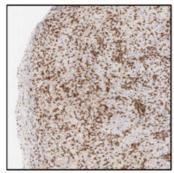
SCHOLAR ROCK Preclinical data shown above as presented at American Association of Cancer Research (AACR) Annual Meeting (April 2019)

# SRK-181-mlgG1 Combination Therapy Enabled Infiltration and Expansion of CD8<sup>+</sup> T cells

Anti-PD1







Turning "cold" tumors
"hot," and reduction in
suppressive myeloid cells
are consistent with
significant anti-tumor
responses

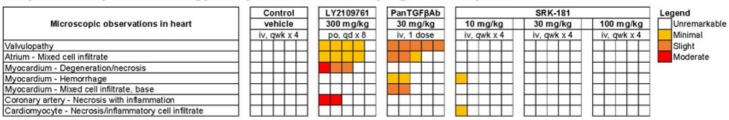
In preclinical bladder cancer model, combination treatment with SRK-181-mlgG1/anti-PD1 led to:

- · Significant increase in effector T cells (p<0.05)
  - Expansion of CD8+ population to an average of 34% of the tumor's immune cells from a control average of 3.5%
- Significant decrease in intratumoral immunosuppressive myeloid cells (p<0.05)</li>
  - Reduction in TAM/MDSC population to 14% of the tumor's immune cells from a control average of 47%
  - Reduction in MDSC population to 1.4% from 11% of CD45+ cells in the IgG control group

Preclinical data shown above as presented at American Association of Cancer Research (AACR) Annual Meeting (April 2019)
SCHOLAR ROCK Anti-PD1 dosed at 10 mg/kg twice weekly and SRK-181-mlgG1 dosed at 10 mg/kg weekly

# TGFβ1 Isoform Specificity of SRK-181 Improved Preclinical Toxicity Profile

### Repeat dose pilot toxicology study in adult female Sprague Dawley rats



- Cardiac findings were exhibited in animals dosed with an pan-TGFβ antibody or LY2109761 (inhibitor of ALK5, common TGFβ receptor kinase) as expected based on published data†
- SRK-181 exposure reached 2,300 µg/ml following 4 weekly doses of 100 mg/kg
  - No SRK-181 related adverse effects were noted up to 100 mg/kg per week
  - No cardiotoxicities (valvulopathy) were noted with SRK-181
  - No observed adverse effect level (NOAEL) for SRK-181 was the highest dose evaluated (100 mg/kg QW)

Selectivity of SRK-181 offers potential to overcome toxicity and dose-limiting challenges of non-selective TGFB pathway approaches

Preclinical data shown above as presented at American Association of Cancer Research (AACR) Annual Meeting (April 2019)

†Source: Anderton, et al. Induction of Heart Valve Lesions by Small-Molecule ALK5 Inhibitors, Toxicology Pathology, 39: 916-924, 2011,

CK Stauber et al. Nonclinical Safety Evaluation of a Transforming Growth Factor & Receptor...J Clin Pract 2014: 4:3

SCHOLAR ROCK

### Phase 1 Trial to Evaluate SRK-181's Ability to Overcome Primary Resistance to CPIs

### Phase 1 Proof-of Concept Trial

### SRK-181: potent and selective inhibitor of TGF<sub>β</sub>1 activation

- Evaluate as a cancer immunotherapy in combination with anti-PD-(L)1 antibodies
- · Patients with locally advanced or metastatic solid tumors
- · Exhibit primary resistance to anti-PD-(L)1 antibodies
- Focus on cancers for which checkpoint inhibitors are approved, such as urothelial carcinoma, melanoma, and non-small cell lung

### Two-part clinical trial:

- Dose escalation single agent and in combination with an approved anti-PD-(L)1
- Dose expansion multiple tumor-specific cohorts evaluating SRK-181 with an approved anti-PD-(L)1

Initiate Phase 1 trial in 1Q20

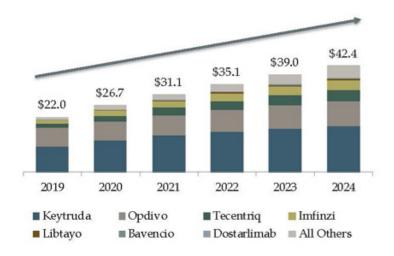
Initial clinical data in 2H20

Clinical response and safety data in 2021

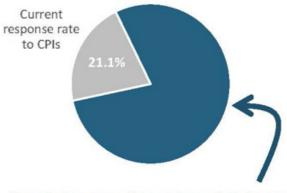
SCHOLAR ROCK 15

### SRK-181 Has Potential to Increase Response to CPIs Through Clinically Relevant Resistance Pathway

Market for checkpoint inhibitor therapies expected to double over the next few years ...



...Yet Medical Need Not Addressed by Current Era of Immunotherapy\*\*:



SRK-181 has potential to substantially increase the addressable patient population for all checkpoint therapies

SCHOLAR ROCK

<sup>†</sup>Source: Company information, Wall Street research, Evaluate Pharma <sup>†</sup>\*Source: Carretero-Gonzalez et al. (2018) Oncotarget 9:8706-8715

# SRK-015: Potential First Muscle-Directed Therapy for Spinal Muscular Atrophy



## Significant Unmet Need Remains Despite Current Therapies

# Muscle-Directed Therapies Needed to Complement Disease-Stabilizing Benefits of SMN Upregulators\*

SMN Upregulator
Therapies

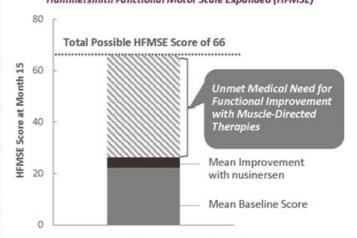
Muscle-Directed
Therapies (SRK-015)

Address SMN deficiency to prevent further motor neuron deterioration Act directly on muscle with aim to improve motor function

SCHOLAR ROCK

SMN = survival motor neuron \*also referred to as SMN correctors

## Muscle Function in SMA (Human) Hammersmith Functional Motor Scale Expanded (HFMSE)



Mean improvement in HFMSE score experienced by patients with later-onset SMA in the Phase 3 CHERISH clinical trial of nusinersen

Source: Mercuri, E. et.al. Nusinersen versus Sham Control in Later-Onset Spinal Muscular Atrophy, N Engl J Med 2018; 378:625-635

### SRK-015: Selective Inhibitor of Latent Myostatin Activation

- Fully human mAb
- Half-life of 23-33 days
- Orphan Drug Designation for SMA granted by FDA and EC
- Strong patent portfolio:
  - US Patent 9,758,576 covers mAbs that inhibit the activation of myostatin precursor (expiry in 2034)
  - US Patent 10,287,345 covers treatment methods for various myostatin-related conditions (expiry in 2037)



# Preclinical and clinical data provide strong rationale for developing in Spinal Muscular Atrophy (SMA)

- Need to improve motor function remains despite the availability of SMN upregulators for the treatment of SMA
- · SMA disease features align well with attributes of myostatin biology
- Studies in SMNΔ7 mouse models demonstrated substantial increases in muscle strength
- · Emerging pharmacologic profile for SRK-015 supports chronic therapy:
  - Evaluating Q4W dosing regimen
  - Phase 1/Phase 2 prelim. PD data show robust target engagement
  - No clinically significant safety signals observed as of data cutoff in preliminary Phase 2 PK/PD analysis

TOPAZ Phase 2 trial enrollment completed; Interim 6 month data mid-2020

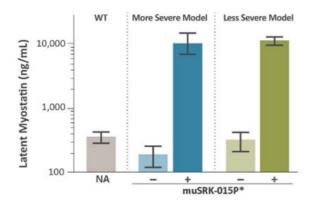
Top-line 12-month analysis anticipated 4Q20/1Q21

# Therapeutic potential as muscle-directed therapy to complement any SMN upregulator

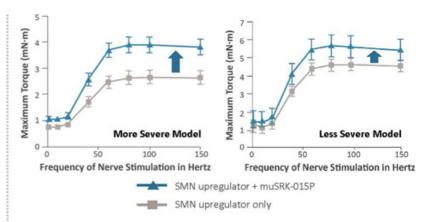
Source: Mercuri, E. et.al. Nusinersen versus Sham Control in Later-Onset Spinal Muscular Atrophy, N Engl J Med 2018; 378:625-635

Refer to Phase 1 data poster at World Muscle Society (Oct 2019) at www.scholarrock.com Refer to press release announcing preliminary PK/PD data (Nov 19, 2019) at www.scholarrock.com

## Treatment of SMNA7 Mouse Models Show Improvement in Muscle Strength



- · Achieved multi-fold increase in serum latent myostatin levels indicating target engagement
- · Confirms presence of target in disease setting
- Lower latent myostatin levels in the SMA group may be attributable to reduced overall muscle mass



#### Treatment improved muscle strength:

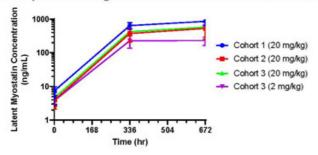
- · Maximal torque of the plantar flexor muscle group increased:
  - More severe model: 44%-51%
  - Less severe model: 20%-30%

\*muSRK-015P is the parental clone of SRK-015 on a mouse IgG1 framework Preclinical data published Nov 2018: Long, K., O'Shea, K., Khairallah, R., et al. Specific Inhibition of Myostatin Activation is Beneficial in Mouse Models of SMA Therapy. Human Molecular Genetics, ddy382

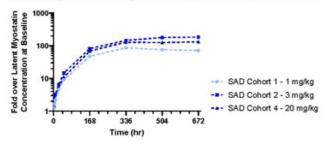
SCHOLAR ROCK

### Preliminary TOPAZ Biomarker Data Provide First Demonstration of Target Engagement in Patients with SMA

### Latent Myostatin Change over Baseline in SRK-015 TOPAZ Trial



#### Latent Myostatin Change over Baseline in Phase 1 HV Trial



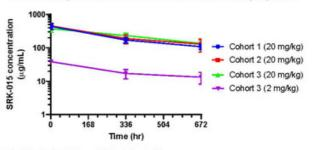
### **Robust Target Engagement Observed**

- ~100-fold increases in serum latent myostatin levels following single 20 mg/kg dose in all cohorts
- Confirms presence of latent myostatin in patients with SMA

#### Well-Behaved, Linear PK Profile

- Minimal variability across TOPAZ cohorts
- Dose proportional increase in serum drug exposure between low (2 mg/kg) and high (20 mg/kg) doses

### Preliminary TOPAZ Phase 2 Pharmacokinetic (PK) Data



Preliminary PK/PD results include data from 29 patients (12 in Cohort 1, 8 in Cohort 2, and 9 in Cohort 3)

Refer to press release announcing preliminary PK/PD data (Nov 19, 2019) at www.scholarrock.com

# SRK-015 Phase 2 Trial Design



### Interim 6-Month Efficacy and Safety Results Mid-2020; Top-line 12-Month Data 4Q20/1Q21

	Cohort 1	Cohort 2	Cohort 3
Design	<ul> <li>N= 20; ages 5-21</li> <li>Open-label, single-arm</li> <li>20 mg/kg SRK-015 IV Q4W</li> <li>12-month treatment period</li> </ul>	<ul> <li>N= 15; ages 5-21</li> <li>Open-label, single-arm</li> <li>20 mg/kg SRK-015 IV Q4W</li> <li>12-month treatment period</li> </ul>	<ul> <li>N= 20; ages ≥2</li> <li>Double-blind, randomized (1:1) to 2 mg/kg or 20 mg/kg SRK-015 IV Q4W</li> <li>12-month treatment period</li> </ul>
Patients	<ul> <li>Ambulatory Type 3 SMA</li> <li>Receiving treatment with approved SMN upregulator or as monotherapy</li> </ul>	<ul> <li>Type 2 or non-ambulatory Type 3 SMA</li> <li>Receiving treatment with approved SMN upregulator</li> </ul>	<ul> <li>Type 2 SMA</li> <li>Initiated treatment with approved SMN upregulator before age 5</li> </ul>
Primary Objectives	<ul><li>Safety</li><li>Mean change from baseline in RHS</li></ul>	<ul><li>Safety</li><li>Mean change from baseline in HFMSE</li></ul>	<ul> <li>Safety</li> <li>Mean change from baseline in HFMSE</li> </ul>

3 point improvement in a patient on the HFMSE/RHS is considered clinically meaningful $^{\dagger}$ 

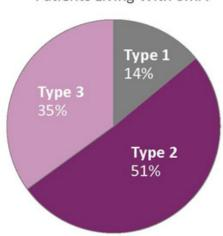
SCHOLAR ROCK

HFMSE — Hammersmith Functional Motor Scale Expanded; RHS — Revised Hammersmith Scale
†Source: Mercuri, E. et.al. Nusinersen versus Sham Control in Later-Onset Spinal Muscular Atrophy, N Engl J Med 2018; 378:625-635

# SRK-015 Opportunity in Spinal Muscular Atrophy

### Overall Prevalence of 30,000-35,000 in U.S. and Europe

Relative Prevalence Among Patients Living With SMA



### Type 1:

Infant-onset; often fatal

### Type 2 and non-ambulatory type 3:

- Later-onset but still early childhood
- Severe deficits in motor function

### Ambulatory type 3:

Limited mobility and substantial morbidity

### Type 4:

Population not well-characterized

### **Focus of TOPAZ Trial**

Potential to use SRK-015 in conjunction with SMN upregulators

Potential to use SRK-015 as monotherapy or in conjunction with SMN upregulators

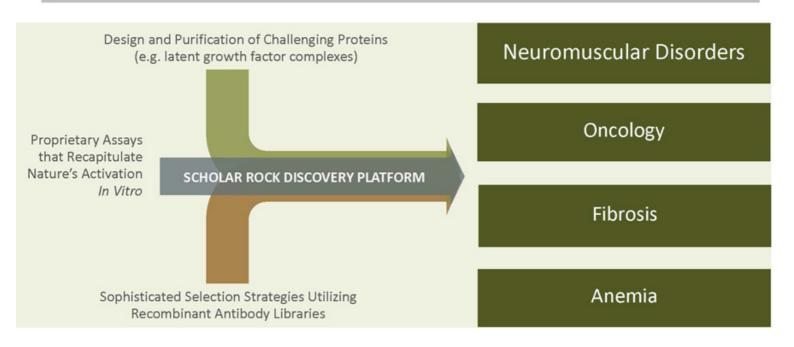
...potential to expand more broadly in future trials

SCHOLAR ROCK Lally et al, Orphanet Journal of Rare Diseases, 2017

# Building Differentiated Pipeline Through Highly Productive Platform



## Proprietary Platform to Target Latent Growth Factor Activation



SCHOLAR ROCK 25

# Strategic collaboration focused on fibrosis

Gilead has exclusive options to license worldwide rights to product candidates from 3 TGF6 programs:

- Inhibitors that target activation of latent TGF61
- Inhibitors that selectively target activation of latent TGF61 localized to extracellular matrix
- Undisclosed TGF6 discovery program



### Potent and Selective Inhibitors of Latent TGFβ Activation Can Offer Novel Approach to Fibrotic Diseases

- TGFβ-driven signaling has been broadly implicated as a central regulator of fibrosis<sup>†</sup>
- Scholar Rock's potent and highly selective TGF $\beta$  inhibitors act locally in the disease microenvironment
- Demonstrated preclinically that potent and selective inhibitors of TGF $\beta1$  signaling prevent the activation of the growth factor in the fibrotic matrix
- Achieved first milestone and earned \$25 million payment with demonstration of efficacy in in vivo proof-of-concept studies

Advance collaboration towards product candidate selection

†Kim KK, Sheppard D, Chapman HA (2018). TGF- $\beta$ 1 Signaling And Tissue Fibrosis. Cold Spring Harb Perspect Biol 10: a022293

# Fibrosis Partnership with Gilead Advances with Achievement of First Milestone

# Scholar Rock's highly specific inhibitors of latent TGFβ activation:

- Aim to improve efficacy and tolerability compared to traditional non-selective approaches
- Demonstrated efficacy in in vivo preclinical models

Upfront cash and equity investment:

\$80 million\*

One-time preclinical milestone:

\$25 million

(achieved end of 2019)

Additional milestones across 3 programs:

Up to \$1,425 million

High single- to low double-digit tiered royalties on net sales



- Antibody discovery and preclinical research thru product candidate nomination
- · Distinct antibodies
- Retains exclusive WW rights for oncology and cancer immunotherapy



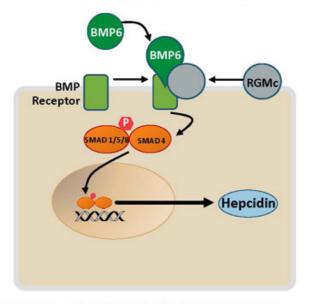
 Upon option exercise, responsible for preclinical and clinical development and commercialization

TGF6-driven signaling broadly implicated as a central regulator of fibrosis

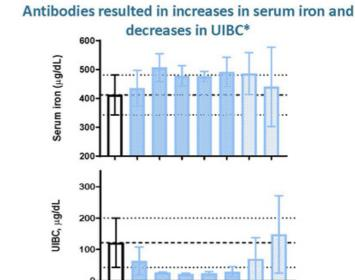
SCHOLAR ROCK \*Includes \$30 million purchase of Scholar Rock common stock at price per share of \$30.60

## Potential New Approach that Directly Addresses the Underlying Pathobiology of Iron-Restricted Anemias

# Genetically validated pathway of iron regulation in humans



SCHOLAR ROCK Adapted from Crielaard et al, Nature Reviews , 2017



\*Unsaturated iron binding capacity Refer to poster at International BMP Conference (Oct 2018) at www.scholarrock.com

### **Upcoming Key R&D Milestones**

### Spinal Muscular Atrophy (SMA)

- Interim efficacy and safety results from SRK-015 TOPAZ Phase 2 trial in mid-2020
  - All 3 fully enrolled cohorts with 6 months of treatment exposure
- Top-line results (12 months) from SRK-015 TOPAZ trial in 4Q20-1Q21
  - Patients are eligible to continue treatment for additional 12 months
- Identification of second indication for SRK-015 in 2020
- Initiate SRK-181 Phase 1 proof-of-concept trial in patients with solid tumors in 1Q20
  - Patients that exhibit primary resistance to anti-PD-(L)1 antibodies
  - Evaluate multiple tumor types in combination with an approved anti-PD-(L)1 therapy
- · Initial clinical data from SRK-181 Phase 1 POC trial in 2H20
- Clinical response and safety data from SRK-181 Phase 1 POC trial throughout 2021
- Continue to advance active discovery programs for context-dependent inhibition of TGFβ1

### **Fibrosis**

Oncology

• Continue to advance collaborative programs with Gilead towards product candidate selection

### **Anemias**

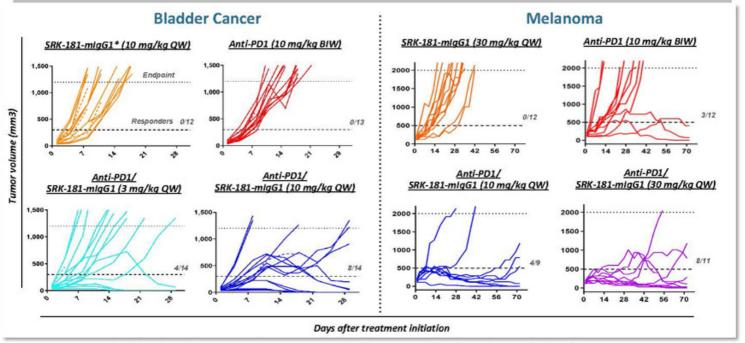
Nominate product candidate in RGMc program in 2020

SCHOLAR ROCK

# **Appendix**



## TGFβ1 Blockade with SRK-181-mlgG1 Rendered Preclinical Tumor Models Susceptible to Anti-PD1 Therapy



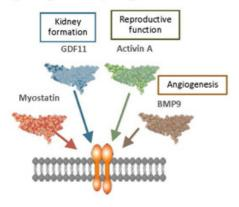
Preclinical data shown above as presented at American Association of Cancer Research (AACR) Annual Meeting (April 2019) \*SRK-181-migG1 is the murine version of SRK-181; Responder defined as tumor size <25% endpoint volume at study end

SCHOLAR ROCK

## Traditional Approaches Can Raise Significant Safety Concerns

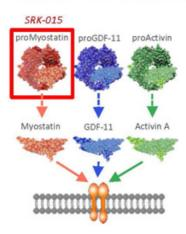
### **Traditional Approaches Lack Selectivity**

- Most inhibitors of active myostatin also inhibit GDF11 and may inhibit other growth factors as well
- Antibodies to ActRIIb and ligand trap approaches inhibit signaling of multiple ligands



### **Scholar Rock Approach**

### Exquisite Selectivity By Targeting Precursor Form of Myostatin



SCHOLAR ROCK 32

# To Date Demonstrates Proof-of-Mechanism of First Ever Approach to Targeting Latent Myostatin

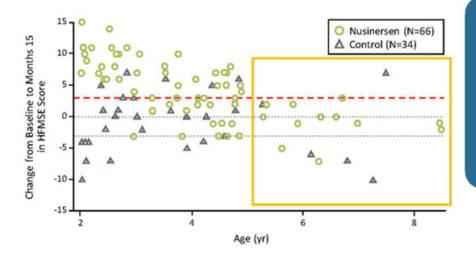
	SMNΔ7 Mouse Models	Phase 1 Healthy Volunteers	TOPAZ Phase 2 Trial Prelim PK/PD
Presence of latent myostatin target	Confirmed presence in diseased mice	Confirmed presence in humans	Confirmed presence in SMA patients
Target engagement	Multi-fold increases in serum latent myostatin levels	Robust and sustained target engagement	Dose-dependent increases of up to 100-fold; consistent with Ph1
Muscle strength or function	20%-51% increase in muscle strength (maximal torque)	NA	Study ongoing
Pharmacodynamic profile	NA	Serum half-life of 23-33 days	Well-behaved, linear PK profile; evaluating Q4W dosing
Safety / Adverse Events	None identified	No dose-limiting toxicities up to highest evaluated dose	No clinically significant safety signals observed

Preclinical and clinical evidence consistent thus far; TOPAZ interim efficacy/safety results mid-2020

SCHOLAR ROCK Refer to preclinical and Phase 1 data poster at World Muscle Society (Oct 2019) at www.scholarrock.com Refer to press release announcing preliminary PK/PD data (Nov 19, 2019) at www.scholarrock.com

### Later-Onset SMA: High Unmet Need to Improve Motor Function

### Nusinersen CHERISH Trial in Later-Onset SMA



# In patients with later-onset SMA who were age $\geq$ 5 at screening...

- Primary benefit of nusinersen appeared to be stabilization of motor function (in HFMSE) rather than improvement from baseline
- Attainment of ≥ 3 point increase was very infrequent even with nusinersen treatment

3 point improvement in a patient is considered clinically meaningful

SCHOLAR ROCK Source: Mercuri, E. et.al. Nusinersen versus Sham Control in Later-Onset Spinal Muscular Atrophy, N Engl J Med 2018; 378:625-635